

Eidgenössische Technische Hochschule Zürich Swiss Federal Institute of Technology Zurich

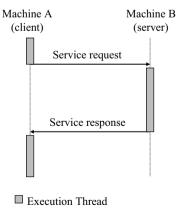
Remote Procedure Call (RPC)

Gustavo Alonso Computer Science Department Swiss Federal Institute of Technology (ETHZ) alonso@inf.ethz.ch http://www.iks.inf.ethz.ch/

The basics of client/server

- □ Imagine we have a program (a <u>server</u>) that implements certain <u>services</u>. Imagine we have other programs (<u>clients</u>) that would like to invoke those services.
- □ To make the problem more interesting, assume as well that:
 - client and server can reside on different computers and run on different operating systems
 - the only form of communication is by sending messages (no shared memory, no shared disks, etc.)
 - some minimal guarantees are to be provided (handling of failures, call semantics, etc.)
 - we want a generic solution and not a one time hack

□ Ideally, we want he programs to behave like this (sounds simple?, well, this idea is only 20 years old):

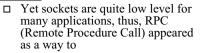


→ Message


3

IP, TCP, UDP and RPC

- The most accepted standard for network communication is IP (Internet Protocol) which provides unreliable delivery of single packets to one-hop distant hosts
- □ IP was designed to be hidden behind other software layers:
 - TCP (Transport Control Protocol) implements connected, reliable message exchange
 - UDP (User Datagram Protocol) implements unreliable datagram based message exchanges
- □ TCP/IP and UDP/IP are visible to applications through sockets. The purpose of the socket interface was to provide a UNIX-like abstraction



- hide communication details behind a procedural call
- bridge heterogeneous environments
- □ RPC is the standard for distributed (client-server) computing



©Gustavo Alonso, ETH Zürich.

Problems to solve

- □ How to make the service invocation part of the language in a more or less transparent manner.
 - Don't forget this important aspect: whatever you design, others will have to program and use
- □ How to exchange data between machines that might use different representations for different data types. This involves two aspects:
 - data type formats (e.g., byte orders in different architectures)
 - data structures (need to be flattened and the reconstructed)



- How to find the service one actually wants among a potentially large collection of services and servers.
 - The goal is that the client does not necessarily need to know where the server resides or even which server provides the service.
- How to deal with errors in the service invocation in a more or less elegant manner:
 - **O** server is down,
 - **O** communication is down,
 - **O** server busy,
 - **O** duplicated requests ...

Programming languages

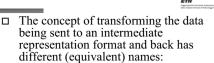
- □ The notion of distributed service invocation became a reality at the beginning of the 80's when procedural languages (mainly C) were dominant.
- □ In procedural languages, the basic module is the procedure. A procedure implements a particular function or service that can be used anywhere within the program.
- □ It seemed natural to maintain this same notion when talking about distribution: the client makes a procedure call to a procedure that is implemented by the server. Since the client and server can be in different machines, the procedure is remote.
- □ Client/Server architectures are based on Remote Procedure Calls (RPC)

©Gustavo Alonso, ETH Zürich.

- Once we are working with remote procedures in mind, there are several aspects that are immediately determined:
 - data exchange is done as input and output parameters of the procedure call
 - pointers cannot be passed as parameters in RPC, opaque references are needed instead so that the client can use this reference to refer to the same data structure or entity at the server across different calls. *The server is responsible for providing this opaque references*.

Interoperability

- □ When exchanging data between clients and servers residing in different environments (hardware or software), care must be taken that the data is in the appropriate format:
 - byte order: differences between little endian and big endian architectures (high order bytes first or last in basic data types)
 - data structures: like trees, hash tables, multidimensional arrays, or records need to be flattened (cast into a string so to speak) before being sent
- □ This is best done using an intermediate representation format



- **U** marshalling/un-marshalling**U** serializing/de-serializing
- □ The intermediate representation format is typically system dependent. For instance:
 - SUN RPC: XDR (External Data Representation)
- Having an intermediate representation format simplifies the design, otherwise a node will need to be able to transform data to any possible format

©Gustavo Alonso, ETH Zürich.



□ Marshalling or serializing can be done by hand (although this is not desirable) using (in C) *sprintf* and *sscanf*:

Message= "Alonso" "ETHZ" "2001"

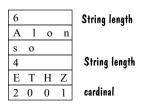
char *name="Alonso", place="ETHZ"; int year=2001;

sprintf(message, "%d %s %s %d %d", strlen(name), name, strlen(place), place, year);

Message after marshalling = "6 Alonso 4 ETHZ 2001"

□ Remember that the type and number of parameters is know, we only need to agree on the syntax ... □ SUN XDR follows a similar approach:

- messages are transformed into a sequence of 4 byte objects, each byte being in ASCII code
- it defines how to pack different data types into these objects, which end of an object is the most significant, and which byte of an object comes first
- the idea is to simplify computation at the expense of bandwidth



Binding

- □ A service is provided by a server located at a particular IP address and listening to a given port
- Binding is the process of mapping a service name to an address and port that can be used for communication purposes
- \Box Binding can be done:
 - locally: the client must know the name (address) of the host of the server
 - distributed: there is a separate service (service location, name and directory services, etc.) in charge of mapping names and addresses. These service must be reachable to all participants



6

- □ With a distributed binder, several general operations are possible:
 - REGISTER (Exporting an interface): A server can register service names and the corresponding port
 - WITHDRAW: A server can withdraw a service
 - LookUP (Importing an interface): A client can ask the binder for the address and port of a given service
- □ There must also be a way to locate the binder (predefined location, environment variables, broadcasting to all nodes looking for the binder)

7

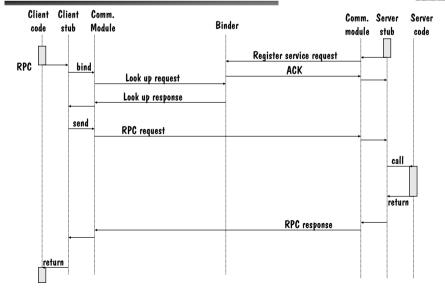
Call semantics

9

- □ A client makes an RPC to a service at a given server. After a time-out expires, the client may decide to resend the request. If after several tries there is no success, what may have happened depends on the call semantics:
- □ <u>Maybe</u>: no guarantees. The procedure may have been executed (the response message(s) was lost) or may have not been executed (the request message(s) was lost). It is very difficult to write programs based on this type of semantics since the programmer has to take care of all possibilities
- □ <u>At least-once</u>: the procedure will be executed if the server does not fail, but it is possible that it is executed more than once. This may happen, for instance, if the client re-sends the request after a time-out. If the server is designed so that service calls are idempotent (produce the same outcome given the same input), this might be acceptable.
- □ <u>At most-once</u>: the procedure will be executed either once or not at all. Re-sending the request will not result in the procedure executing several times

©Gustavo Alonso, ETH Zürich.

In more detail



Making it work in practice

- □ One cannot expect the programmer to implement all these mechanisms every time a distributed application is developed. Instead, they are provided by a so called RPC system (our first example of low level middleware)
- □ What does an RPC system do?
 - Provides an interface definition language (IDL) to describe the services
 - Generates all the additional code necessary to make a procedure call remote and to deal with all the communication aspects
 - Provides a binder in case it has a distributed name and directory service system

□ All RPC systems have a language

that allows to describe services in an

abstract manner (independent of the

programming language used). This

language has the generic name of

IDL (e.g., the IDL of SUN RPC is

service in terms of their names, and

input and output parameters (plus

□ An interface compiler is then used to

generate the stubs for clients and

servers (rpcgen in SUN RPC). It

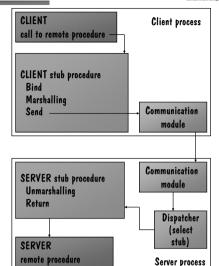
headings that the programmer can

then used to fill out the details of the

might also generate procedure

maybe other relevant aspects).

□ The IDL allows to define each



©Gustavo Alonso, ETH Zürich.

XDR)

IDL (Interface Definition Language)



10

- □ Given an IDL specification, the interface compiler performs a variety of tasks:
- generates the client stub procedure for each procedure signature in the interface. The stub will be then compiled and linked with the client code
- □ Generates a server stub. It can also create a server *main*, with the stub and the dispatcher compiled and linked into it. This code can then be extended by the designer by writing the implementation of the procedures
- □ It might generate a *.h file for importing the interface and all the necessary constants and types

implementation.

Programming RPC

□ RPC usually provides different levels of interaction to provide different degrees of control over the system:

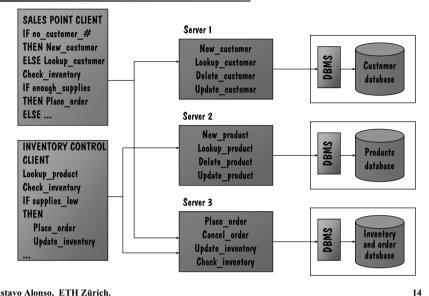
S	implified Interface
	Top Level
	ntermediate Level
	Expert Level
	Bottom Level

□ Each level adds more complexity to the interface and requires the programmer to take care of more aspects of a distributed system

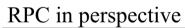
©Gustavo Alonso, ETH Zürich.

13

- □ The Simplified Interface (in SUN RPC) has only three calls:
 - **U** rpc reg() registers a procedure as a remote procedure and returns a unique, system-wide identifier for the procedure
 - **U** rpc call() given a procedure identifier and a host, it makes a call to that procedure
 - **O** rpc broadcast() is similar to rpc⁻call() but broadcasts the message instead
- □ Additional levels allow more control of transport protocols, binding procedures, etc.



©Gustavo Alonso, ETH Zürich.



ADVANTAGES

- □ RPC provided a mechanism to implement distributed applications in a simple and efficient manner
- □ RPC followed the programming techniques of the time (procedural languages) and fitted quite well with the most typical programming languages (C), thereby facilitating its adoption by system designers
- □ RPC allowed the modular and hierarchical design of large distributed systems:
 - **U** client and server are separate entities
 - **U** the server encapsulates and hides the details of the back end systems (such as databases)

DISADVANTAGES

- □ RPC is not a standard, it is an idea that has been implemented in many different ways (not necessarily compatible)
- □ RPC allows designers to build distributed systems but does not solve many of the problems distribution creates. In that regard, it is only a low level construct
- □ RPC was designed with only one type of interaction in mind: client/server. This reflected the hardware architectures at the time when distribution meant small terminals connected to a mainframe. As hardware and networks evolve, more flexibility was needed

RPC system issues

- □ RPC was one of the first tools that allowed the modular design of distributed applications
- □ RPC implementations tend to be quite efficient in that they do not add too much overhead. However, a remote procedure is always slower than a local procedure:
 - **O** should a remote procedure be transparent (identical to a local procedure)? (yes: easy of use; no: increase programmer awareness)
 - **O** should location be transparent? (yes: flexibility and fault tolerance; no: easier design, less overhead)
 - **U** should there be a centralized name server (binder)?



- □ RPC can be used to build systems with many layers of abstraction. However, every RPC call implies:
 - **O** several messages through the network
 - **O** at least one context switch (at the client when it places the call. but there might be more)
- □ When a distributed application is complex, deep RPC chains are to be avoided

From RPC we go to ...

Stored procedures

- □ Two tier architectures are, in fact. client/server systems. They need some sort of interface to allow clients to invoke the functionality of the server. RPC is the ideal interface for client/server interactions on a LAN
- □ To add flexibility to their servers, software vendors added to them the possibility of programming procedures that will run inside the server and that could be invoked through RPC
- □ This turned out to be very useful for databases where such procedures could be used to hide the schema and the SQL programming from the clients. The result was stored procedures, a common mechanism found in all database systems

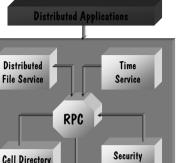
©Gustavo Alonso, ETH Zürich.



- Distributed environments □ When designing distributed
- applications, there are a lot of crucial aspects common to all of them. RPC does not address any of these issues
- □ To support the design and deployment of distributed systems. programming and run time environments started to be created. These environments provide, on top of RPC, much of the functionality needed to build and run a distributed application
- \Box The notion of distributed environment is what gave rise to middleware. During the course, we will see many examples of such environments.

DCE

- □ The Distributed Computing Environment is a standard implementation of RPC and a distributed run-time environment provided by the Open Software Foundation (OSF). It provides:
 - **O** RPC
 - Cell Directory: A sophisticated Name and Directory Service
 - **O** Time: for clock synchronization across all nodes
 - Security: secure and authenticated communication
 - Distributed File: enables sharing of files across a DCE environment
 - **U** Threads: support for threads and multiprocessor architectures



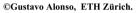
Thread Service

Transport Service/ OS

Service

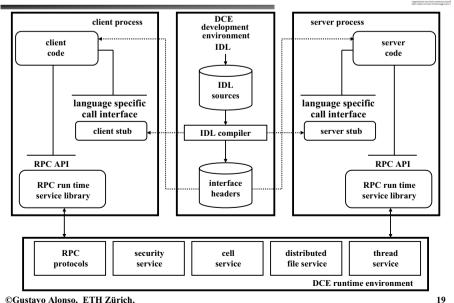
DCE

Service



18

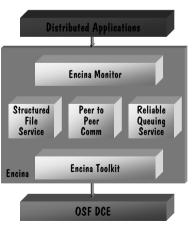
DCE architecture



DCE's model and goals

- □ Not intended as a final product but as a basic platform to build more sophisticated middleware tools
- □ Its services are provided as the most basic services needed in any distributed system. Any other functionality needs to be implemented on top of it
- □ DCE is not just an specification of a standard (e.g., CORBA) but an implementation that acts as the standard. Since the API is the same across all platforms, interoperability is always guaranteed
- □ DCE is packaged in a modular way so that services that are not used do not need to be licensed

□ Encina (a TP-Monitor) is an example of an extension of DCE:



Encina's extensions to DCE

- □ Encina tailors DCE to transactional environments. It is used very much like RPC but the range of services available is much wider:
 - Encina toolkit: support for interactions with databases. XA interface, and distributed transactions
 - Structured File Service: record oriented file server with transactional properties
 - **O** Peer to peer communication: for connectivity with mainframes
 - **O** Reliable Oueuing Service: transactional queues for asynchronous interaction

- Encina Monitor: execution support for starting/stopping services, failure detection. system management, etc.
- □ Encina extends IDL with transactions (TIDL transactional IDL) and even provides its own language support in the form of transactional C and transactional C++
- □ Why all this is necessary will be discussed when we cover TP-Monitors

wiss Federal Institute of Technology Zuric

Extending RPC: Message Oriented Middleware

Gustavo Alonso Computer Science Department Swiss Federal Institute of Technology (ETHZ) alonso@inf.ethz.ch http://www.iks.inf.ethz.ch/

©Gustavo Alonso, ETH Zürich.

21

Synchronous Client/Server

- □ The most straightforward interaction between components is the request/response model in which the client sends a request and waits until the server provides a response:
 - closely resembles the way we program (hence RPC as the basic mechanism to support this idea)
 - **U** the model is simple and intuitive
 - **U** well supported by RPC and the systems built around RPC (TRPC, TP-Monitors and even **Object** Monitors)
 - **O** needs additional infrastructure when interactions becomes more complex (e.g., nested) but this infrastructure is available

INVENTORY CONTROL IF supplies low THEN BOT Place order Update inventory EOT Server 2 (products) Server 3 (inventory) New product Place order Lookup product Cancel order Delete product Update inventory Update product **Check** inventory DBMS Inventory Products and order database database

DBMS



- □ Synchronous interaction requires both parties to be "on-line": the caller makes a request, the receiver gets the request, processes the request, sends a response, the caller receives the response.
- □ The caller must wait until the response comes back. The receiver does not need to exist at the time of the call (TP-Monitors, CORBA or DCOM create an instance of the service/server /object when called if it does not exist already) but the interaction requires both client and server to be "alive" at the same time

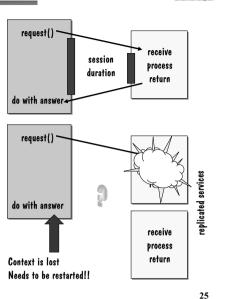




- Because it synchronizes client and server, this mode of operation has several disadvantages.
 - **O** connection overhead
 - higher probability of failures
 - **U** difficult to identify and react to failures
 - **U** it is a one-to-one system: it is not really practical for nested calls and complex interactions (the problems becomes even more acute)

Overhead of synchronism

- □ Synchronous invocations require to maintain a session between the caller and the receiver.
- □ Maintaining sessions is expensive and consumes CPU resources. There is also a limit on how many sessions can be active at the same time (thus limiting the number of concurrent clients connected to a server)
- □ For this reason, client/server systems often resort to connection pooling to optimize resource utilization
 - **U** have a pool of open connections
 U associate a thread with each connection
 - allocate connections as needed
- When the interaction is not one-toone, the context (the information defining a session) needs to be passed around. The context is usually volatile



©Gustavo Alonso, ETH Zürich.

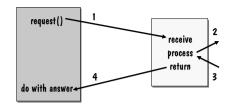
Failure semantics

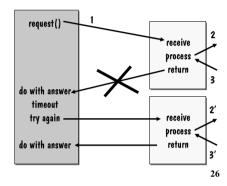
- □ A great deal of the functionality built around RPC tries to address the problem of failure semantics, i.e., determine what has happened after a failure
- □ Exactly-once semantics solves this problem but it has hidden costs:
 - it implies atomicity in all operations
 - the server must support some form of 2PC; if it is a database, then one can use the XA interface, otherwise one needs a TP-Monitor to make the server transactional
 - it usually requires a coordinator to oversee the interaction

- □ The more elements are involved in an interaction, the higher the probability that the interaction will fail (a failure in anyone of the elements results is enough)
- The more elements are required to be alive for an interaction to succeed, the more difficult it is to maintain the system:
 - even if it is modular, the components cannot do anything without the rest of the system
 - upgrades, corrections, general maintenance becomes very difficult because they might require to shut the system down

Failures in synchronous calls

- □ If the client or the server fail, the context is lost and resynchronization might be difficult.
 - If the failure occurred before 1, nothing has happened
 - If the failure occurs after 1 but before 2 (receiver crashes), then the request is lost
 - If the failure happens after 2 but before 3, side effects may cause inconsistencies
 - If the failure occurs after 3 but before 4, the response is lost but the action has been performed (do it again?)
- □ Finding out when the failure took place may not be easy. Worse still, if there is a chain of invocations, the failure can occur anywhere.





©Gustavo Alonso, ETH Zürich.

Two solutions

Enhanced Support

- □ Client/Server middleware provides a number of mechanisms to deal with the problems created by synchronous interaction:
 - Transactional RPC: to enforce exactly once execution semantics and enable more complex interactions with some execution guarantees
 - Service replication and load balancing: to prevent the system from having to shut down if a given service is not available; this also gives a chance to maintain and upgrade the system while keeping it online

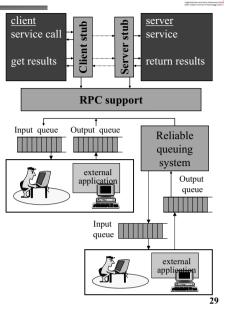


ASYNCHRONOUS INTERACTION

- □ Using asynchronous interaction, the caller sends a message that gets stored somewhere until the receiver reads it and sends a response. The response is sent in a similar manner
- □ Asynchronous interaction can take place in two forms:
 - non-blocking invocation (RPC but the call returns immediately without waiting for a response, similar to batch jobs)
 - persistent queues (the call and the response are actually persistently stored until they are accessed by the client and the server)

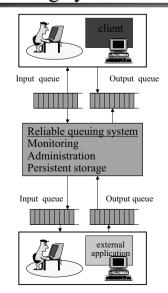
TP-Monitors

- The problems of synchronous interaction are not new. The first systems to provide alternatives were TP-Monitors which offered two choices:
 - asynchronous RPC: client makes a call that returns immediately; the client is responsible for making a second call to get the results
 - Reliable queuing systems (e.g., Encina, Tuxedo) where instead of through procedure calls, client and server interact by exchanging messages. Making the messages persistent by storing them in queues added considerable flexibility to the system



©Gustavo Alonso, ETH Zürich.

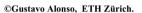
Queuing systems

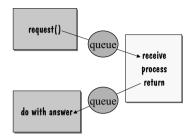


- □ Queuing systems implement asynchronous interactions.
- □ Each element in the system communicates with the rest via persistent queues. These queues store messages transactionally, guaranteeing that messages are there even after failures occur.
- Queuing systems offer significant advantages over traditional solutions in terms of fault tolerance and overall system flexibility: applications do not need to be there at the time a request is made!
- □ Queues provide a way to communicate across heterogeneous networks and systems while still being able to make some assumptions about the behavior of the messages.
- □ They can be used embedded (workflow, TP-Monitors) or by themselves (MQSeries, Tuxedo/Q).

Reliable queuing

- Reliable queuing turned out to be a very good idea and an excellent complement to synchronous interactions:
 - Suitable to modular design: the code for making a request can be in a different module (even a different machine!) than the code for dealing with the response
 - It is easier to design sophisticated distribution modes (multicast, transfers, replication, coalescing messages) an it also helps to handle communication sessions in a more abstract way
 - More natural way to implement complex interactions (see next)

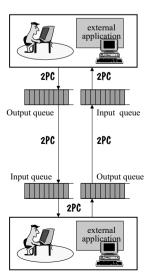




30

Transactional queues

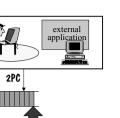
- Persistent queues are closely tied to transactional interaction:
 - to send a message, it is written in the queue using 2PC
 - messages between queues are exchanged using 2PC
 - reading a message from a queue, processing it and writing the reply to another queue is all done under 2PC
- This introduces a significant overhead but it also provides considerable advantages. The overhead is not that important with local transactions (writing or reading to a local queue).
- □ Using transactional queues, the processing of messages and sending and receiving can be tied together into one single transactions so that atomicity is guaranteed. This solves a lot of problems!

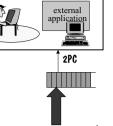


Problems solved (I)









RECEIVING

Message is now persistent. If the node crashes, the message remains in the queue. Upon recovery, the application can look in the queue and see which messages are there and which are not. Multiple applications can write to the same queue, thereby "multiplexing" the channel.

©Gustavo Alonso, ETH Zürich.

Arriving messages remain in the queue. If the node crashes, messages are not lost. The application can now take its time to process messages. It is also possible for several applications to read from the same queue. This allows to implement replicated services, do load balancing, and increase fault tolerance.

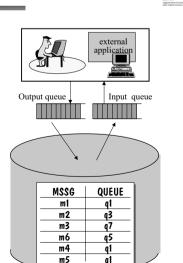
33

Simple implementation

□ Persistent queues can be implemented as part of a database since the functionality needed is exactly that of a database:

U a transactional interface **O** persistence of committed transactions

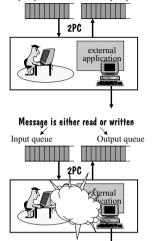
- **U** advanced indexing and search capabilities
- □ Thus, messages in a queue become simple entries in a table. These entries can be manipulated like any other data in a database so that applications using the queue can assign priorities, look for messages with given characteristics, trigger certain actions when messages of a particular kind arrive ...



Problems solved (II)

- □ An application can bundle within a single transaction reading a message from a queue, interacting with other systems, and writing the response to a aueue.
- □ If a failure occur, in all scenarios consistency is ensured:
 - **U** if the transaction was not completed, any interaction with other applications is undone and the reading operation from the input queue is not committed: the message remains in the input queue. Upon recovery, the message can be processed again, thereby achieving exactly once semantics.
 - **U** If the transaction was completed, the write to the output queue is committed, i.e., the response remains in the queue and can be sent upon recovery.
 - If replicated services are used, if one fails and the message remains in the input queue, it is safe for other services to take over this

message. ©Gustavo Alonso, ETH Zürich.



Output queue

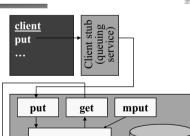
Input queue

This is undone if necessary

34

Queues in practice

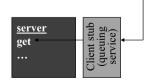
- \Box To access a queue, a client or a server uses the queuing services. e.g., :
 - **U** put (enqueue) to place a
 - message in a given queue **U** get (dequeue) to read a message from a queue
 - mput to put a message in multiple queues
 - **U** transfer a message from a queue to another
- In TP-Monitors, these services are П implemented as RPC calls to an internal resource manager (the reliable queuing service)
- These calls can be made part of transaction using the same mechanisms of TRPC (the queuing system uses an XA interface and works like any other resource manager)



Queuing server

persistent

repository



queue

management

Advanced functionality



□ Queues allow to implement complex interaction patterns between modules:

U 1-to-1 interaction with failure resilience

- **U** 1-to-many (multicast: put in a queue and then send from this queue to many other queues) this is very helpful for "subscriptions". The fact that the queues are implemented in the database even helps with performance since the logic for distribution can be embedded in the database itself
- **U** many-to-1 many modules send their request to a single module that can then assign priorities, reorder, compare, etc.

U many-to-many as in replicated services for large amount of clients

- □ In some cases queues are being used for interactions that are also on-line. If the queues are fast enough (like in a cluster) one can take advantage of the properties of queues at the expense of performance. Building computer farms becomes easier since messages are one more element that can be moved, copied and stored.
- □ Incorporating queues into databases provides databases with a very powerful tool for designing distributed applications (TP-light).

©Gustavo Alonso, ETH Zürich.

37

Types and messages

- Queues are very useful but they also have their disadvantages from the programming point of view:
 - In RPC, the type of the parameters exchanged between client and server is determined by the IDL definition and available in the stubs. The RPC infrastructure takes care of marshalling, unmarshalling, serializing, etc.
 - When queues are used, there is no IDL determining the interface. The type and format of the data in a queue must be agreed upon before hand but the system does not have much control over it
 - The role of IDL is now taken over by the message format (it is not in the stubs)

□ The way to develop a system is as follows:

- define message formats by creating complex types (records, objects)
- create the queues and the access policies for those queues
- **U** program the server and clients according to the type definitions of the messages
- □ The system uses the types defined for the messages to set up the RPC calls needed to do marshalling, unmarshalling, serialization, etc.

38

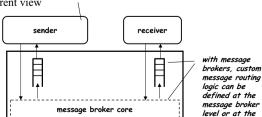
Beyond client/server

- Persistent queues are most useful when the interactions are not simple client/server calls
 - workflow processes can be easily implemented as a sequence of services that pass messages to each other along a well defined set of queues
 - information dissemination and event notification can be directly and efficiently implemented on top of queues
 - publish/subscribe systems are, in essence, event systems implemented on top of modified queuing systems
- Because these interactions are also very common and have increased in importance, queuing systems are no longer just one more module in TP-Monitors but have become products in their own right (e.g., MQSeries of IBM)
- Once they became products, queuing systems started to be subjected to the same evolutionary forces as other forms of middleware:
 - **U** integration in larger, more comprehensive tools
 - enhancements to the basic functionality by making the queues active processing entities = Information Brokers

Message brokers

©Gustavo Alonso, ETH Zürich.

- Message brokers add logic to the queues and at the level of the messaging infrastructure.
- Messaging processing is no longer just moving messages between locations but designers can associate rules and processing steps to be executed when given messages are moved around
- □ The downside of this approach is that the logic associated with the queues and the messaging middleware might be very difficult to understand since it is distributed and there is no coherent view of the whole



message broker

in basic MOM it is

the sender who

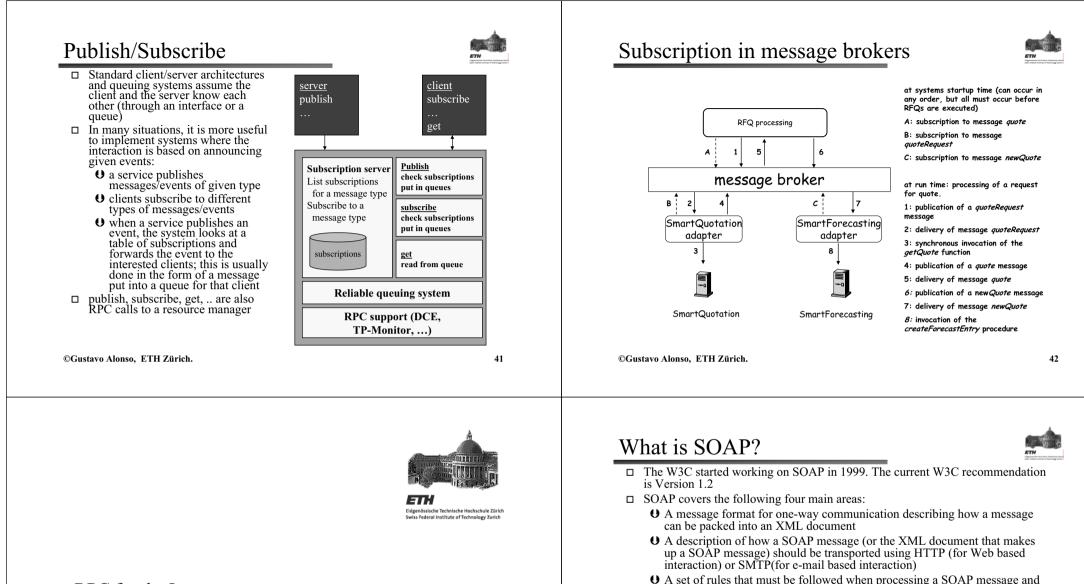
identity of the

specifies the

receivers



aueue level



RPC for the Internet: Simple Object Access Protocol (SOAP)

Gustavo Alonso Computer Science Department Swiss Federal Institute of Technology (ETHZ) alonso@inf.ethz.ch http://www.iks.inf.ethz.ch/ a simple classification of the entities involved in processing a SOAP message. It also specifies what parts of the messages should be read by

U A set of conventions on how to turn an RPC call into a SOAP message and back as well as how to implement the RPC style of interaction (how the

forwarded, turned into an RPC call at the server, the reply of the server

converted into a SOAP message, sent to the client, and passed on to the

whom and how to react in case the content is not understood

client as the return of the RPC call)

client makes an RPC call, this is translated into a SOAP message,

The background for SOAP



□ SOAP was originally conceived as the minimal possible infrastructure necessary to perform RPC through the Internet:

U use of XML as intermediate representation between systems

- **U** very simple message structure
- **U** mapping to HTTP for tunneling through firewalls and using the Web infrastructure
- □ The idea was to avoid the problems associated with CORBA's IIOP/GIOP (which fulfilled a similar role but using a non-standard intermediate representation and had to be tunneled through HTTP any way)
- □ The goal was to have an extension that could be easily plugged on top of existing middleware platforms to allow them to interact through the Internet rather than through a LAN as it is typically the case. Hence the emphasis on RPC from the very beginning (essentially all forms of middleware use RPC at one level or another)
- □ Eventually SOAP started to be presented as a generic vehicle for computer driven message exchanges through the Internet and then it was open to support interactions other than RPC and protocols other then HTTP. This process, however, is only in its very early stages.

©Gustavo Alonso, ETH Zürich.

45

For the XML fans (SOAP, body only)

XML name space identifier for SOAP serialization XML name space identifier for SOAP envelope

<SOAP-ENV:Envelope

xmlns:SOAP-ENV="http://schemas.xmlsoap.org/soap/envelope/" SOAP-ENV:encodingStyle="http://schemas.xmlsoap.org/soap/encoding/">

<SOAP-ENV:Body>

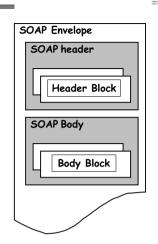
<m:GetLastTradePrice xmlns:m="Some-URI"> <symbol>DIS</symbol> </m:GetLastTradePrice> </SOAP-ENV:Body>

</SOAP-ENV:Envelope>

From the: Simple Object Access Protocol (SOAP) 1.1. ©W3C Note 08 May 2000

SOAP messages

- □ SOAP is based on message exchanges
- □ Messages are seen as envelops where the application encloses the data to be sent
- □ A message has two main parts: • header: which can be divided
 - into blocks • body: which can be divided into
 - blocks
- SOAP does not say what to do with П the header and the body, it only states that the header is optional and the body is mandatory
- \Box Use of header and body, however, is implicit. The body is for application level data. The header is for infrastructure level data



©Gustavo Alonso, ETH Zürich.

Simple Object Access Protocol (SOAP) 1.1. C W3C Note 08 May 200

:he:

SOAP example, header and body



46

<SOAP-ENV:Envelope xmlns:SOAP-ENV="http://schemas.xmlsoap.org/soap/envelope/" SOAP-ENV:encodingStyle="http://schemas.xmlsoap.org/soap/encoding/"/> <SOAP-ENV:Header> <t:Transaction xmlns:t="some-URI" SOAP-ENV:mustUnderstand="1"> 5 </t:Transaction> </SOAP-ENV:Header> <SOAP-ENV:Body> <m:GetLastTradePrice xmlns:m="Some-URI"> <symbol>DEF</symbol> </m:GetLastTradePrice> </SOAP-ENV:Body> ² </SOAP-ENV:Envelope>

©Gustavo Alonso, ETH Zürich.

The SOAP header



- □ The header is intended as a generic place holder for information that is not necessarily application dependent (the application may not even be aware that a header was attached to the message).
- □ Typical uses of the header are: coordination information, identifiers (for, e.g., transactions), security information (e.g., certificates)
- □ SOAP provides mechanisms to specify who should deal with headers and what to do with them. For this purpose it includes:
 - **U** SOAP actor attribute: who should process that particular header entry (or header block). The actor can be either: none, next, ultimateReceiver. None is used to propagate information that does not need to be processed. Next indicates that a node receiving the message can process that block. ultimateReceiver indicates the header is intended for the final recipient of the message
 - **U** mustUnderstand attribute: with values 1 or 0, indicating whether it is mandatory to process the header. If a node can process the message (as indicated by the actor attribute), the mustUnderstand attribute determines whether it is mandatory to do so.
 - **U** SOAP 1.2 adds a relay attribute (forward header if not processed)

49

SOAP Fault element (v 1.2)



- □ In version 1.2, the fault element is specified in more detail. It must contain two mandatory sub-elements:
 - **U** Code: containing a value (the code for the fault) and possibly a subcode (for application specific information)
 - **O** Reason: same as fault string in 1.1
- □ and may contain a few additional elements:
 - **U** detail: as in 1.1
 - **U** node: the identification of the node producing the fault (if absent, it defaults to the intended recipient of the message)
 - \boldsymbol{U} role: the role played by the node that generated the fault
- □ Errors in understanding a mandatory header are responded using a fault element but also include a special header indicating which one o f the original headers was not understood.

The SOAP body

- $\hfill\square$ The body is intended for the application specific data contained in the message
- □ A body entry (or a body block) is syntactically equivalent to a header entry with attributes actor= ultimateReceiver and mustUnderstand = 1
- - **O** the Fault entry (for reporting errors in processing a SOAP message)
- \Box The fault entry has four elements (in 1.1):
 - fault code: indicating the class of error (version, mustUnderstand, client, server)
 - **U** fault string: human readable explanation of the fault (not intended for automated processing)
 - **U** fault actor: who originated the fault
 - **U** detail: application specific information about the nature of the fault

©Gustavo Alonso, ETH Zürich.



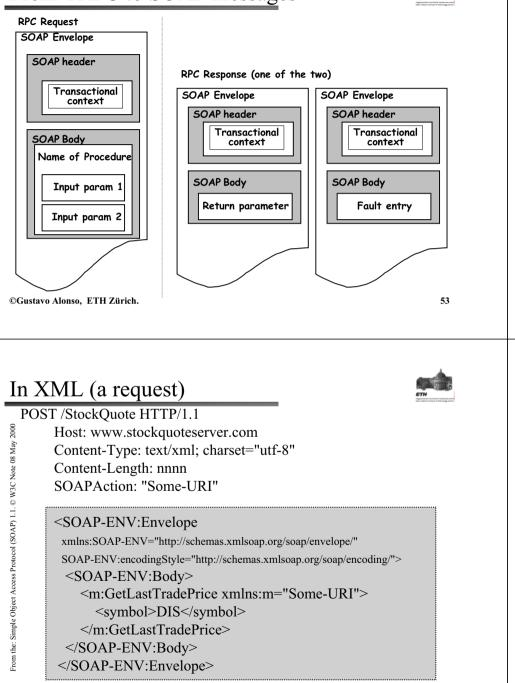
Message processing



- □ SOAP specifies in detail how messages must be processed (in particular, how header entries must be processed)
 - **U** Each SOAP node along the message path looks at the role associated with each part of the message
 - \boldsymbol{U} There are three standard roles: none, next, or ultimateReceiver
 - **U** Applications can define their own roles and use them in the message
 - **U** The role determines who is responsible for each part of a message
- □ If a block does not have a role associated to it, it defaults to ultimateReceiver
- □ If a mustUnderstand flag is included, a node that matches the role specified must process that part of the message, otherwise it must generate a fault and do not forward the message any further
- □ SOAP 1.2 includes a relay attribute. If present, a node that does not process that part of the message must forward it (i.e., it cannot remove the part)
- □ The use of the relay attribute, combined with the role next, is useful for establishing persistence information along the message path (like session information)

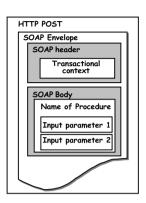
From TRPC to SOAP messages





SOAP and HTTP

- □ A binding of SOAP to a transport protocol is a description of how a SOAP message is to be sent using that transport protocol
- □ The typical binding for SOAP is HTTP
- □ SOAP can use GET or POST. With GET, the request is not a SOAP message but the response is a SOAP message, with POST both request and response are SOAP messages (in version 1.2, version 1.1 mainly considers the use of POST).
- □ SOAP uses the same error and status codes as those used in HTTP so that HTTP responses can be directly interpreted by a SOAP module



©Gustavo Alonso, ETH Zürich.



54

In XML (the response)

§ HTTP/1.1 200 OK

May

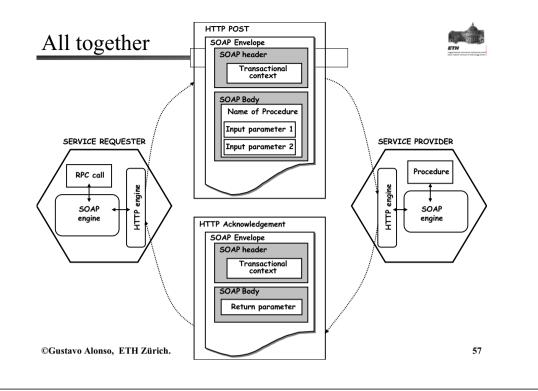
(SOAP) 1.1.

mple Object

Content-Type: text/xml; charset="utf-8" Content-Length: nnnn

<SOAP-ENV:Envelope

xmlns:SOAP-ENV="http://schemas.xmlsoap.org/soap/envelope/" SOAP-ENV:encodingStyle="http://schemas.xmlsoap.org/soap/encoding/"/> <SOAP-ENV:Body> <m:GetLastTradePriceResponse xmlns:m="Some-URI"> <Price>34.5</Price> </m:GetLastTradePriceResponse> </SOAP-ENV:Body> </SOAP-ENV:Envelope>



SOAP and the client server model

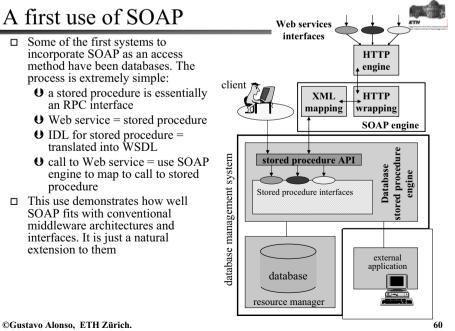


- □ The close relation between SOAP, RPC and HTTP has two main reasons: **U** SOAP has been initially designed for client server type of interaction which is typically implemented as RPC or variations thereof
 - **U** RPC, SOAP and HTTP follow very similar models of interaction that can be very easily mapped into each other (and this is what SOAP has done)
- □ The advantages of SOAP arise from its ability to provide a universal vehicle for conveying information across heterogeneous middleware platforms and applications. In this regard, SOAP will play a crucial role in enterprise application integration efforts in the future as it provides the standard that has been missing all these years
- □ The limitations of SOAP arise from its adherence to the client server model: **O** data exchanges as parameters in method invocations **U** rigid interaction patterns that are highly synchronous
- \square and from its simplicity: **U** SOAP is not enough in a real application, many aspects are missing

SOAP summary

- □ SOAP, in its current form, provides a basic mechanism for:
 - **O** encapsulating messages into an XML document
 - **U** mapping the XML document with the SOAP message into an HTTP request
 - **U** transforming RPC calls into SOAP messages
 - **U** simple rules on how to process a SOAP message (rules became more precise and comprehensive in v1.2 of the specification)
- □ SOAP takes advantage of the standardization of XML to resolve problems of data representation and serialization (it uses XML Schema to represent data and data structures, and it also relies on XML for serializing the data for transmission). As XML becomes more powerful and additional standards around XML appear. SOAP can take advantage of them by simply indicating what schema and encoding is used as part of the SOAP message. Current schema and encoding are generic but soon there will be vertical standards implementing schemas and encoding tailored to a particular application area (e.g., the efforts around EDI)
- П SOAP is a very simple protocol intended for transferring data from one middleware platform to another. In spite of its claims to be open (which are true), current specifications are very tied to RPC and HTTP.

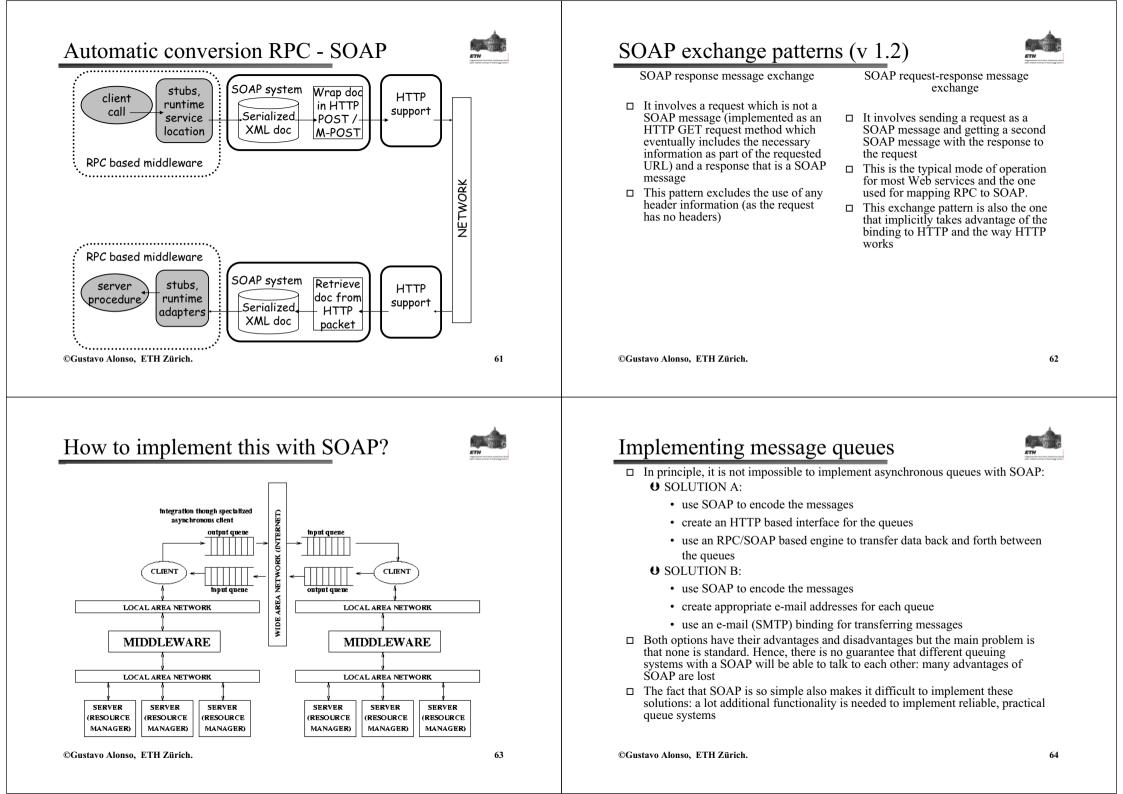
©Gustavo Alonso, ETH Zürich.



58

procedure

extension to them



The need for attachments



- □ SOAP is based on XML and relies on XML for representing data types <<u>env:Body</u>> <p:timeran
- □ The original idea in SOAP was to make all data exchanged explicit in the form of an XML document much like what happens with IDLs in conventional middleware platforms
- This approach reflects the implicit assumption that what is being exchanged is similar to input and output parameters of program invocations
- □ This approach makes it very difficult to use SOAP for exchanging complex data types that cannot be easily translated to XML (and there is no reason to do so): images, binary files, documents, proprietary representation formats, embedded SOAP messages, etc.

©Gustavo Alonso, ETH Zürich.

From SOAP Version 1.2 Part 0: Primer. © W3C December 2002 n:itinerary xmlns:p="http://.../reservation/travel"> <p:departure> <p:departing>New York</p:departing> <p:arriving>Los Angeles</p:arriving> <p:departureDate>2001-12-14</p:departureDate> <p:departureTime>late afternoon</p:departureTime> <n:seatPreference>aisle</preference> </p:departure> <p:return> <p:departing>Los Angeles</p:departing> <p:arriving>New York</p:arriving> cp:departureDate>2001-12 20</p:departureDate> chipped:self.color:departureTime>midmorning</p:departureTime> <p:seatPreference/> </p:return> </p:itinerarv> </env:Bodv>

65

A possible solution

- □ There is a "SOAP messages with attachments note" proposed in 11.12.02 that addresses this problem
- □ It uses MIME types (like e-mails) and it is based in including the SOAP message into a MIME element that contains both the SOAP message and the attachment (see next page)
- □ The solution is simple and it follows the same approach as that taken in email messages: include a reference and have the actual attachment at the end of the message
- The MIME document can be embedded into an HTTP request in the same way as the SOAP message
- □ The Apache SOAP 2.2 toolkit supports this approach



- handling the message implies dragging the attachment along, which can have performance implications for large messages
- scalability can be seriously affected as the attachment is sent in one go (no streaming)
- not all SOAP implementations support attachments
- SOAP engines must be extended to deal with MIME types (not too complex but it adds overhead)
- □ There are alternative proposals like DIME of Microsoft (Direct Internet Message Encapsulation) and WSattachments

©Gustavo Alonso, ETH Zürich.

66

Attachments in SOAP

00	MIN	/E-Version: 1.0				
© W3C Note 11 December 2000	ary; type=text/xml;					
qu		start=" <claim061400a.xml@claiming-it.com>"</claim061400a.xml@claiming-it.com>				
cen		Content-Description: This is the optional message description	on.			
õ		MIME_boundary				
Ξ		Content-Type: text/xml; charset=UTF-8				
[e]	Content-Transfer-Encoding: 8bit					
^{jo} Z	Content-ID: <claim061400a.xml@claiming-it.com></claim061400a.xml@claiming-it.com>					
5		° °				
EN S	_	xml version='1.0' ?				
Õ	Ξ	<soap-env:envelope< td=""><td></td></soap-env:envelope<>				
ts.	xmlns:SOAP-ENV="http://schemas.xmlsoap.org/soap/envelope/">					
len	<pre>SOAP-ENV:Body></pre>					
hn						
ttac	<pre></pre>					
Υ.						
7 ith						
s S	SOAP-ENV:Envelope>					
age		MIME boundary				
SSS		Content-Type: image/tiff				
й М		Contract Towns for Encoding to 1 in com				
9			ATTACHMENT			
õ		Content-ID: <claim061400a.tiff@claiming-it.com></claim061400a.tiff@claiming-it.com>				
From SOAP Messages with Attachments.						
TOT		binary TIFF image				
Ц		MIME_boundary				

The problems with attachments



- □ Attachments are relatively easy to include in a message and all proposals (MIME or DIME based) are similar in spirit
- □ The differences are in the way data is streamed from the sender to the receiver and how these differences affect efficiency
 - MIME is optimized for the sender but the receiver has no idea of how big a message it is receiving as MIME does not include message length for the parts it contains
 - **U** this may create problems with buffers and memory allocation
 - it also forces the receiver to parse the entire message in search for the MIME boundaries between the different parts (DIME explicitly specifies the length of each part which can be use to skip what is not relevant)
- □ All these problems can be solved with MIME as it provides mechanisms for adding part lengths and it could conceivably be extended to support some basic form of streaming
- □ Technically, these are not very relevant issues and have more to do with marketing and control of the standards
- □ The real impact of attachments lies on the specification of Web services (discussed later on)

SOAP as simple protocol

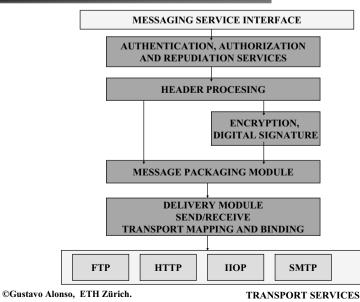
- $\hfill\square$ SOAP does not include anything about:
 - reliability
 - **O** complex message exchanges
 - **U** transactions
 - **O** security
 - 0...
- □ As such, it is not adequate by itself to implement industrial strength applications that incorporate typical middleware features such as transactions or reliable delivery of messages
- □ SOAP does not prevent such features from being implemented but they need to be standardized to be useful in practice:
 - **U** WS-security
 - **U** WS-Coordination
 - **O** WS-Transactions
 - 0 ...
- $\hfill\square$ A wealth of additional standards are being proposed to add the missing functionality

©Gustavo Alonso	, ETH	Zürich.
	,	

69

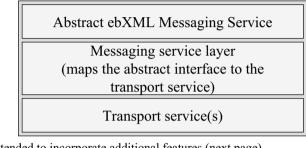
71

ebXML messaging service



Beyond SOAP

- □ Not everybody agrees to the procedure of SOAP + WS-"extensions", some organizations insist that a complete protocol specification for Web services needs to address much more than just getting data across
- ebXML, as an example, proposes its own messaging service that incorporates many of the additional features missing in SOAP. This messaging service can be built using SOAP as a lower level protocol but it considers the messaging problem as a whole
- □ The idea is not different from SOAP ...



□ but extended to incorporate additional features (next page)

©Gustavo Alonso, ETH Zürich.

©Gustavo Alonso, ETH Zürich.

ebXML and SOAP



- □ The ebXML Messaging specification clarifies in great detail how to use SOAP and how to add modules implementing additional functionality:
 - ebXML message = MIME/Multipart message envelope according to "SOAP with attachments" specification
 - **O** ebXML specified standard headers:
 - MessageHeader: id, version, mustUnderstand flag to 1, from, to, conversation id, duplicate elimination, etc.
 - **U** ebXML recommends to use the SOAP body to declare (manifest) the data being transferred rather than to carry the data (the data would go in pther parts of the MIME message)
 - **U** ebXML defines a number of core modules and how information relevant to these modules is to be exchanged:
 - security (for encryption and signature handling)
 - error handling (above the SOAP error handling level)
 - sync/reply (to maintain connections open across intermediaries)

Additional features of ebXML messages



- □ Reliable messaging module
 - **U** a protocol that guarantees reliable delivery between two message handlers. It includes persistent storage of the messages and can be used to implement a wide variety of delivery guarantees
- □ Message status service
 - **U** a service that allows to ask for the status of a message previously sent
- □ Message ping service

U to determine if there is anybody listening at the other end of the line

□ Message order module

U to deliver messages to the receiver in a particular order. It is based on sequence numbers

□ Multi-hop messaging module

U for sending messages through a chain of intermediaries and still achieve reliability

□ This are all typical features of a communication protocol that are needed anyway (including practical SOAP implementations)

©Gustavo Alonso, ETH Zürich.



73

Basics of transaction processing



ETTH idgenössische Technische Hochschule Zürich wiss Federal Institute of Technology Zurich

Transactions in distributed settings

Prof. Dr. Gustavo Alonso Institute for Pervasive Computing Computer Science Department ETH Zürich alonso@inf.ethz.ch http://www.inf.ethz.ch/~alonso

Transaction Processing

Why is transaction processing relevant?

- Most of the information systems used in businesses are transaction based (either databases or TP-Monitors). The market for transaction processing is many tens billions of dollars per year
- Not long ago, transaction processing was used mostly in large companies (both users and providers). This is no longer the case (CORBA, WWW, Commodity TP-Monitors, Internet providers, distributed computing)
- Transaction processing is not just database technology, it is core distributed systems technology

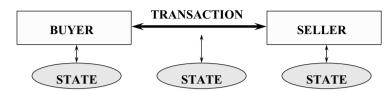
Why distributed transaction processing?

- **U** It is an accepted, proven, and tested programming model and computing paradigm for complex applications
- **U** The convergence of many technologies (databases, networks, workflow management, ORB frameworks, clusters of workstations ...) is largely based on distributed transactional processing

From business to transactions



- □ A business transaction usually involves an exchange between two or more entities (selling, buying, renting, booking ...).
- □ When computers are considered, these business transactions become electronic transactions:



- □ The ideas behind a business transpotint are printing itive. These same ideas are used in electronic transactions.
- □ Electronic transactions open up many possibilities that are unfeasible with traditional accounting systems.

©Gustavo Alonso, ETH Zürich.

77

What is a transaction?



- Transactions originated as "spheres of control" in which to encapsulate certain behavior of particular pieces of code.
- □ A transaction is basically a set of service invocations, usually from a program (although it can also be interactive).
- □ A transaction is a way to help the programmer to indicate when the system should take over certain tasks (like semaphores in an operating system, but much more complicated).
- Transactions help to automate many tedious and complex operations:
 - **U** record keeping,
 - **O** concurrency control,

O recovery,

- **O** durability,
- **O** consistency.
- □ It is in this sense that transactions are considered ACID (Atomic, Consistent, Isolated, and Durable).

The problems of electronic transactions

Transactions are a great idea:

□ Hack a small, cute program and that's it.

Unfortunately, they are also a complex idea:

- □ From a programming point of view, one must be able to <u>encapsulate</u> the transaction (not everything is a transaction).
- \Box One must be able to run <u>high volumes</u> of these transactions (buyers want <u>fast</u> response, sellers want to run many transactions <u>cheaply</u>).
- □ Transactions must be correct even if many of them are running <u>concurrently</u> (= at the same time over the same data).
- □ Transactions must be <u>atomic</u>. Partially executed transactions are almost always incorrect (even in business transactions).
- □ While the business is closed, one makes no money (in most business). Transactions are <u>"mission critical"</u>.
- □ Legally, most business transactions require a written <u>record</u>. So do electronic transactions.

©Gustavo Alonso, ETH Zürich.



78

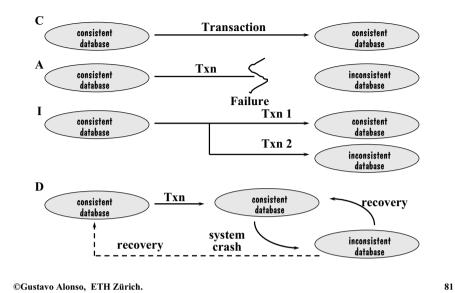
Transactional properties



- These systems would have been very difficult to build without the concept of transaction. To understand why, one needs to understand the four key properties of a transaction:
- □ ATOMICITY: necessary in any distributed system (but also in centralized ones). A transaction is atomic if it is executed in its entirety or not at all.
- □ CONSISTENCY: used in database environments. A transactions must preserve the data consistency.
- □ ISOLATION: important in multi-programming, multi-user environments. A transaction must execute as if it were the only one in the system.
- □ DURABILITY: important in all cases. The changes made by a transaction must be permanent (= they must not be lost in case of failures).

Transactional properties

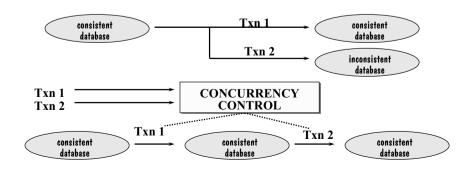




Transactional isolation

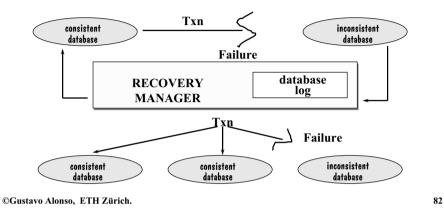


- □ Isolation addresses the problem of ensuring correct results even when there are many transactions being executed concurrently over the same data.
- □ The goal is to make transactions believe there is no other transaction in the system (isolation).
- □ This is enforced by a concurrency control protocol, which aims at guaranteeing serializability.



Transactional atomicity

- □ Transactional atomicity is an "all or nothing" property: either the entire transaction takes place or it does not take place at all.
- □ A transaction often involves several operations that are executed at different times (control flow dependencies). Thus, transactional atomicity requires a mechanism to eliminate partial, incomplete results (a recovery protocol).



Transactional consistency

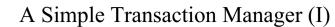


- □ Concurrency control and recovery protocols are based on a strong assumption: the transaction is always correct.
- □ In practice, transactions make mistakes (introduce negative salaries, empty social security numbers, different names for the same person ...). These mistakes violate database consistency.
- □ Transaction consistency is enforced through integrity constraints:
 - **O** Null constrains: when an attribute can be left empty.
 - **U** Foreign keys: indicating when an attribute is a key in another table.
 - **U** Check constraints: to specify general rules ("employees must be either managers or technicians").
- □ Thus, integrity constraints acts as filters determining whether a transaction is acceptable or not.
- □ NOTE: integrity constraints are checked by the system, not by the transaction programmer.

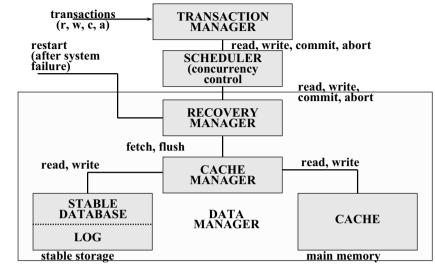
Transactional durability



- □ Transactional system often deal with valuable information. There must be a guarantee that the changes introduced by a transaction will last.
- □ This means that the changes introduced by a transaction must survive failures (if you deposit money in your bank account, you don't want the bank to tell you they have lost all traces of the transaction because there was a disk crash).
- □ In practice, durability is guaranteed by using replication: database backups, mirrored disks.
- Often durability is combined with other desirable properties such as availability:
 O Availability is the percentage of time the system can be used for its intended purpose (common requirement: 99.86% or 1 hour a month of down time).
 - Availability plays an important role in many systems. Consider, for instance, the name server used in a CORBA implementation.







©Gustavo Alonso, ETH Zürich.

86

©Gustavo Alonso, ETH Zürich.

85

A Simple Transaction Manager (II)



- □ Each one of the modules shown is a complex component that can be optimized by using clever tricks (engineering, not theory).
- □ In practice, these modules tend to be heavily interconnected (if one wants performance, forget about modularity and nice, clear cut interfaces).
- □ A crucial aspect of a transaction manager is to ensure that operations are executed in the proper order.
- □ When a module indicates "A should be executed before B", this should be the case at all levels, independently of the optimizations performed at each level. There are two ways to guarantee such property:
 - **U** FIFO queues between each module: force sequential processing but have problems with threads and multi-processing.
 - Handshaking: If A must happen before B, B is not passed to a lower module until the execution of A has not been confirmed by the lower module.

Example Application (ATM)



- Example 1: Automated Teller Machines (ATM)
- \Box Tables:
 - O AccountBalance (Acct#, balance): the accounts and the money in them
 - U HotCard-List (Acct#): card that have been canceled/stolen/suspended.
 - AccountVelocity (Acct#,SumWithdrawals): stores the latest transactions and the accumulated amount.
 - **U** PostingLog (Acct#,ATMid,Amount): a record of each operation.
- □ Typical operation (money withdrawal):
 - U Get input (Acct#, ATM#, type, PIN, Txn-id, Amount).
 - Write request to PostingLog.
 - **O** Check PIN
 - Check Acct# with HotCard-List table.
 - Check Acct# with AccountVelocity table
 - **U** Update AccountVelocity table.
 - Update balance in AccountBalance table.
 - Write withdrawal record to PostingLog
 - **O** Commit transaction and dispense money.

Example Application (ATM)



- □ Size: with several hundred ATMs and about one million customers, the database takes 25-50 MB.
- □ Load: the system is configured to deal with the peak load: about one transaction per minute per ATM. Under normal circumstances, one mirrored disk (two disks doing the same operations) can handle 5 transactions per second (tps). Assuming 5 I/O operations per transaction, one mirrored disk can then handle about 300 ATMs.
- □ The PostingLog can be updated off-line (at night).
- □ Before, these systems were based on snapshot replication. Today, many of these systems access on-line databases.

©Gustavo Alonso, ETH Zürich.

89

Example Application (Stock Exchange)



Example 2: Stock Exchange.

- \Box Tables:
 - **U** Users: list of traders and market watchers.
 - Stocks: list of traded stocks.
 - U BuyOrders/SellOrders: all the orders entered during the day
 - **O** Trades: all trades executed during the day.
 - Price: buy and sell total volume, and numbers of orders for each stock and price.
 - U Log: all users' requests and system replies.
 - **U** NotificationMssgs: all messages sent to the users (usually, confirmations of an operation).
- □ Typical operation (Execute Trade):
 - **U** Read information about the stock from the Stocks table.
 - **O** Get timestamp.
 - **O** Read scheduled trading periods for the stock.
 - **O** Check validity of operation (time, value, prices).
 - If valid, find a matching trade operation, update Trades, NotificationMssgs, Orders, Prices, Stocks.

OGustavo Alonso, ETH Züri	ch.
---------------------------	-----



90

U Write the system's response to the log.**U** Commit the transaction.

Example Application (Stock Exchange)

• Commit the transaction.

O Broadcast the new book situation.

- □ Size: 10 stock exchanges connected, real-time distributed trading, total database size 2.6 GB.
- □ Load: Peak daily load is 140.000 orders. The peak-per-second load involves 180 disk I/Os and executing 300 million instructions per second.

Some basic advanced transaction models

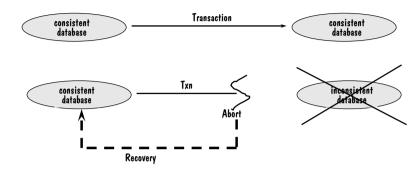
Distributed Transactions



- □ The transaction model described so far is known as "flat model", i.e., transactions have only two levels, the parent transaction and the children transaction
- □ Distributed transactions are difficult to model with flat transactions (for instance, a chain of TRPCs), hence more complex models are needed
- □ The most common model for distributed transactions is the nested model in which operations of a transaction can be transactions themselves
- □ One of the most important aspects of distributed transactions is the problem of atomic commitment. Nested transactions help with this problem by indicating when transactions at different systems need to be committed

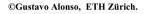
Pros and Cons of Atomicity





If a program finds there is some error, it suffices to abort the transaction. The recovery mechanism ensures the effects of the transaction will be eliminated. This is both good and bad.

©Gustavo Alonso, ETH Zürich.

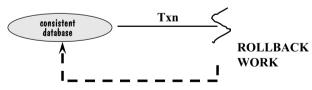


93

Pros and Cons of Atomicity



□ If you are a transaction programmer, every time there is something that goes wrong (there is not enough funds, for instance), it is enough to execute ROLLBACK WORK to go back to the beginning of the transaction:



■ But if transactions are long, or complex, aborting the entire transaction may be a waste of effort. In many cases, one does not want to go all the way to the beginning but to some intermediate point where one is sure things were correct, and then take again from there.

Savepoints



- □ To avoid this problem, savepoints are used.
- □ A savepoint records the current state of the execution of a transaction.
- □ When invoking ROLLBACK WORK, one indicates to which point one wants to rollback (to the beginning or to a savepoint).

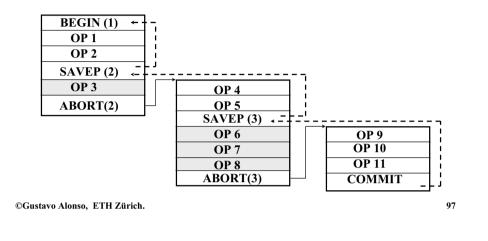
BEGIN (1) OP 1 OP 2		
SAVEP (2) OP 3 ROLLB(2)	OP 4 OP 5 SAVEP (3)	
	OP 6 OP 7 OP 8 ROLLB(3)	OP 9 OP 10 OP 11 COMMIT

Triggered Commits



□ How can savepoints be implemented ?

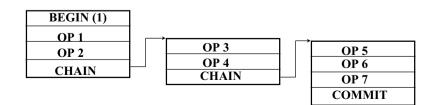
- □ Consider each set of operations between two savepoints as an atomic unit.
- \Box A ROLLBACK(x) aborts all atomic units all the way back to savepoint x.
- □ A COMMIT at the end, triggers a chain of commits for each atomic unit.



Chained Transactions

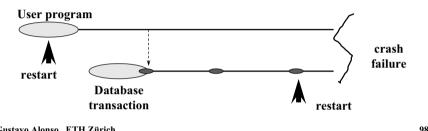


- □ Note that the atomic units used in savepoints are almost like a transaction.
- □ The important difference is that the transaction context is kept (locks are not released until commit, not needed ones can be released).
- □ Chained transactions allow to commit one transaction and pass its context to the next.
- □ If a failure occurs, committed transactions are safe, only the last active transaction will be aborted.
- □ However, there is no possibility of rollback to a previous transactions (now they are really committed).



Persistent Savepoints ?

- □ Savepoints are a great idea:
 - **U** if something goes wrong, we can rollback to different parts of the execution and resume from there.
 - **U** rollback is performed by the system using the standard recovery mechanism.
- □ Can this great idea be generalized?
- п If savepoints are made persistent, we may be able to resume the execution of a transaction even after crash failures!
- □ In principle yes, but in practice:
 - **U** The database can recover to a savepoint, but the application program may not be able to do the same.

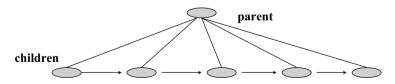


©Gustavo Alonso, ETH Zürich.

Non-Flat Transaction Models



- □ Savepoints and chained transactions point the need to structure sequences of interactions with the database.
- □ The transactions we have been discussed so far are known as flat transactions.
- A chained transaction can be seen as a first step towards a non-flat transaction п model:

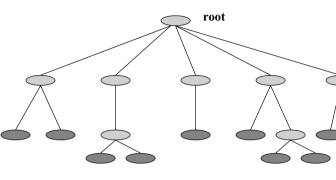


□ When these ideas are generalized, one arrives at the nested transaction model.

Nested Transactions



- □ A nested transaction is a tree of transactions.
- □ Transactions at the leaves are flat transactions.
- □ Transactions can either commit or rollback. The commit is conditional to the parent transaction's commit (hence, transactions commit only if the root commits).
- □ Rollback of a transaction causes all of its children to also rollback.



©Gustavo Alonso, ETH Zürich.

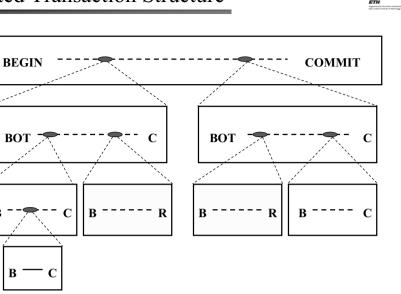
101

Nested Transaction Rules



- □ Nested Transactions are like a combination of savepoints and chained transactions.
- \Box They follow these three rules (node = txn.):
 - **U** Commit Rule: When a node wants to commit, it passes its context to the parent node (like in chained txns.), it will actually commit when the root node commits (like in savepoints).
 - **U** Rollback Rule: If a node does a rollback, all of its children must also rollback.
 - **U** Visibility Rule: When a node "commits" all of its changes become visible to the parent (because the child passes its context to the parent). Concurrent siblings are isolated from each other (they see each other as different transactions). The parent can make certain objects accessible to the children, thereby allowing the context of a child to pass to another child.
- □ All other notions (serializability, recoverability ...) still apply across different nested transactions
- □ For distributed transactions, the important aspect is how to commit all transactions, not so much the isolation aspects

Nested Transaction Structure



©Gustavo Alonso, ETH Zürich.

В

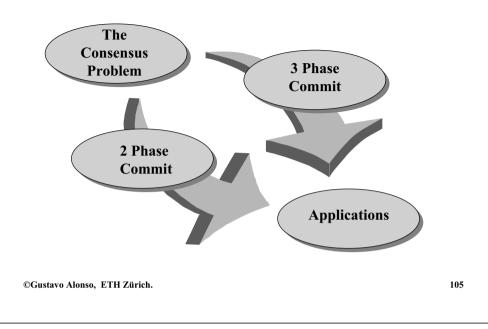
BO



102

Atomic commitment in practice (2PC-3PC)

Atomic Commitment



Generals problem

- □ To succeed the generals must attack at the same time
- □ The generals can only communicate through messages
- The system is asynchronous: messages can be lost or delayed indefinitely

Under these circumstances, the generals will never be able to agree on a simultaneous attack, that is, they can never reach consensus

- □ The impossibility in the generals problem arises from the need to have complete knowledge: I need to know my state, the other's state, that the other knows my state, that the other knows that I know her state, that the other knows that I know that she knows my state ...
- If the system is entirely asynchronous, this problem cannot be solved by simply exchanging messages
- □ There are many forms of this problem and atomic commitment is one of them:
 - all sites must decide on whether to commit or abort a transaction and all must make the same decision

The Consensus (agreement) Problem

- □ Distributed consensus is the problem of reaching an agreement among all working processes on the value of a variable
- □ Consensus is not a difficult problem if the system is reliable (no site failures, no communication failures)
- □ Asynchronous = no timing assumptions can be made about the speed of processes or the network delay (it is not possible to distinguish between a failure and a slow system)

The impossibility result implies that there is always a chance to remain uncertain (unable to make a decision), hence:

- □ If failures may occur, then all entirely asynchronous commit protocols may block.
- □ No commit protocol can guarantee independent recovery (if a site fails when being uncertain, upon recovery it will have to find out from others what the decision was).
- □ This is a very strong result with important implications in any distributed system.

In an asynchronous environment where failures can occur reaching consensus may be impossible

©Gustavo Alonso, ETH Zürich.



106

Atomic Commitment

Properties to enforce:

- \square AC1 = All processors that reach a decision reach the same one (agreement, consensus).
- \square AC2 = A processor cannot reverse its decision.
- □ AC3 = Commit can only be decided if all processors vote YES (no imposed decisions).
- □ AC4 = If there are no failures and all processors voted YES, the decision will be to commit (non triviality).
- □ AC5 = Consider an execution with normal failures. If all failures are repaired and no more failures occur for sufficiently long, then all processors will eventually reach a decision (liveness).

Simple 2PC Protocol and its correctness



109

PROTOCOL:

- □ Coordinator send VOTE-REO to all participants.
- □ Upon receiving a VOTE-REQ, a participant sends a message with YES or NO (if the vote is NO, the participant aborts the transaction and stops).
- □ Coordinator collects all votes:
 - All YES = Commit and send COMMIT to all others.
 - \mathbf{O} Some NO = Abort and send ABORT to all which voted YES.
- □ A participant receiving COMMIT or ABORT messages from the coordinator decides accordingly and stops.

Timeout Possibilities

vote YES

vote NO

PARTICIPANT

wait for

OTE-REQ

©Gustavo Alonso, ETH Zürich.

- CORRECTNESS:
- The protocol meets the 5 AC conditions (Î - V):
- \Box ACI = every processor decides what the coordinator decides (if one decides to abort, the coordinator will decide to abort).
- \square AC2 = any processor arriving at a decision "stops".
- \square AC3 = the coordinator will decide to commit if all decide to commit (all vote YES).
- \square AC4 = if there are no failures and everybody votes YES, the decision will be to commit.
- \square AC5 = the protocol needs to be extended in case of failures (in case of timeout, a site may need to "ask around").

COMMIT

COMMIT

received

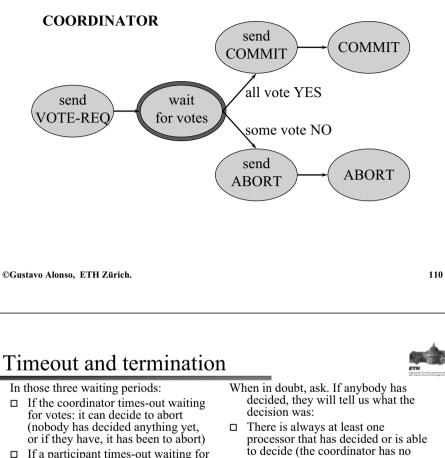
wait for

decision

ABORT

ABORT

received



Timeout and termination

- If a participant times-out waiting for П VOTE-REO: it can decide to abort (nobody has decided anything yet, or if they have, it has been to abort)
- □ If a participant times-out waiting for a decision: it cannot decide anything unilaterally, it must ask (run a Cooperative Termination Protocol). If everybody is in the same situation no decision can be made: all processors will block. This state is called uncertainty period
- uncertainty period). Thus, if all failures are repaired, all processors will eventually reach a decision
- □ If the coordinator fails after receiving all YES votes but before sending any COMMIT message: all participants are uncertain and will not be able to decide anything until the coordinator recovers. This is the blocking behavior of 2PC (compare with the impossibility result discussed previously)

Recovery and persistence

Processors must know their state to be able to tell others whether they have reached a decision. This state must be persistent:

- □ Persistence is achieved by writing a log record. This requires flushing the log buffer to disk (I/O).
- □ This is done for every state change in the protocol.
- □ This is done for every distributed transaction.
- □ This is expensive!

©Gustavo Alonso, ETH Zürich.

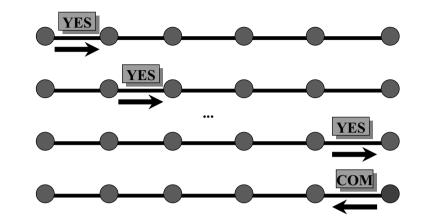


- When sending VOTE-REQ, the coordinator writes a START-2PC log record (to know the coordinator).
- □ If a participant votes YES, it writes a YES record in the log BEFORE it send its vote. If it votes NO, then it writes a NO record.
- □ If the coordinator decides to commit or abort, it writes a COMMIT or ABORT record before sending any message.
- □ After receiving the coordinator's decision, a participant writes its own decision in the log.

Linear 2PC



□ Linear 2PC commit exploits a particular network configuration to minimize the number of messages:



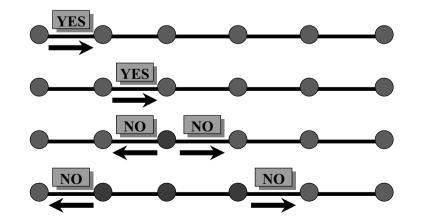
©Gustavo Alonso, ETH Zürich.

Linear 2PC



113

□ The total number of messages is 2n instead of 3n, but the number of rounds is 2n instead of 3



3 Phase Commit Protocol

- 2PC may block if the coordinator fails after having sent a VOTE-REQ to all processes and all processes vote YES. It is possible to reduce the window of vulnerability even further by using a slightly more complex protocol (3PC).
- In practice 3PC is not used. It is too expensive (more than 2PC) and the probability of blocking is considered to be small enough to allow using 2PC instead.
- But 3PC is a good way to understand better the subtleties of atomic commitment



We will consider two versions of 3PC:

- □ One capable of tolerating only site failures (no communication failures). Blocking occurs only when there is a total failure (every process is down). This version is useful if all participants reside in the same site.
- One capable of tolerating both site and communication failures (based on quorums). But blocking is still possible if no quorum can be formed.

Blocking in 2PC

Why does a process block in 2PC?

- □ If a process fails and everybody else is uncertain, there is no way to know whether this process has committed or aborted (NOTE: the coordinator has no uncertainty period. To block the coordinator must fail).
- □ Note, however, that the fact that everybody is uncertain implies everybody voted YES!
- □ Why, then, uncertain processes cannot reach a decision among themselves?

©Gustavo Alonso, ETH Zürich.

3PC Coordinator

bcast

ote-reg

bcast

pre-commit

all vote YES

Possible time-out actions

wait

for ACK

wait

for votes



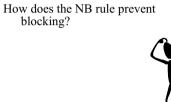
117

bcast

commi

ABORT

- The reason why uncertain process cannot make a decision is that being uncertain <u>does not mean all other</u> <u>processes are uncertain</u>. Processes may have decided and then failed. To avoid this situation, 3PC enforces the following rule:
- NB rule: No operational process can decide to commit if there are operational processes that are uncertain.



COMMIT

all ACKs

received

some vote NO

bcast

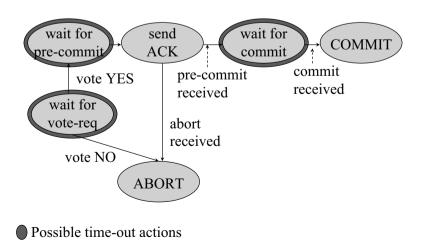
abort

Avoiding Blocking in 3PC

- The NB rule guarantees that if anybody is uncertain, nobody can have decided to commit. Thus, when running the cooperative termination protocol, if a process finds out that everybody else is uncertain, they can all safely decide to abort.
- □ The consequence of the NB rule is that the coordinator cannot make a decision by itself as in 2PC. Before making a decision, it must be sure that everybody is out of the uncertainty area. Therefore, the coordinator, must first tell all processes what is going to happen: (request votes, prepare to commit, commit). This implies yet another round of messages!

©Gustavo Alonso, ETH Zürich.

3PC Participant





3PC and Knowledge (using the NB rule)



- 3PC is interesting in that the processes know what will happen before it happens:
- □ Once the coordinator reaches the "bcast pre-commit", it knows the decision will be to commit.
- Once a participant receives the precommit message from the coordinator, it knows that the decision will be to commit.
- Why is the extra-round of messages useful?
- The extra round of messages is used to spread knowledge across the system. They provide information about what is going on at other processes (NB rule).

- The NB rule is used when time-outs occur (remember, however, that there are no communication failures):
- □ If coordinator times out waiting for votes = ABORT.
- □ If participant times out waiting for vote-req = ABORT.
- □ If coordinator times out waiting for ACKs = ignore those who did not sent the ACK! (at this stage everybody has agreed to commit).
- □ If participant times out waiting for pre-commit = still in the uncertainty period, ask around.
- □ If participant times out waiting for commit message = not uncertain any more but needs to ask around!

©Gustavo Alonso, ETH Zürich.

121

Persistence and recovery in 3PC

- Similarly to 2PC, a process has to remember its previous actions to be able to participate in any decision. This is accomplished by recording every step in the log:
- Coordinator writes "start-3PC" record before doing anything. It writes an "abort" or "commit" record before sending any abort or commit message.
- Participant writes its YES vote to the log before sending it to the coordinator. If it votes NO, it writes it to the log <u>after</u> sending it to the coordinator. When reaching a decision, it writes it in the log (abort or commit).
- Processes in 3PC cannot independently recover unless they had already reached a decision or they have not participated at all:
- □ If the coordinator recovers and finds a "start 3PC" record in its log but no decision record, it needs to ask around to find out what the decision was. If it does not find a "start 3PC", it will find no records of the transaction, then it can decide to abort.
- □ If a participant has a YES vote in its log but no decision record, it must ask around. If it has not voted, it can decide to abort.

©Gustavo Alonso, ETH Zürich.

122

Termination Protocol

- □ Elect a new coordinator.
- New coordinator sends a "state req" to all processes. participants send their state (aborted, committed, uncertain, committable).
- $\Box \quad TR1 = If some "aborted" received, then abort.$
- $\Box \quad TR2 = If some "committed" received, then commit.$
- \Box TR3 = If all uncertain, then abort.
- □ TR4 = If some "committable" but no "committed" received, then send "PRE-COMMIT" to all, wait for ACKs and send commit message.



TR4 is similar to 3PC, have we actually solved the problem?

- □ Yes, failures of the participants on the termination protocol can be ignored. At this stage, the coordinator knows that everybody is uncertain, those who have not sent an ACK have failed and cannot have made a decision. Therefore, all remaining can safely decide to commit after going over the precommit and commit phases.
- □ The problem is when the new coordinator fails after asking for the state but before sending any precommit message. In this case, we have to start all over again.

Partition and total failures

This protocol does not tolerate communication failures:

- □ A site decides to vote NO, but its message is lost.
- All vote YES and then a partition occurs. Assume the sides of the partition are A and B and all processes in A are uncertain and all processes in B are committable.
 When they run the termination protocol, those in A will decide to abort and those in B will decide to commit.
- This can be avoided if quorums are used, that is, no decision can be made without having a quorum of processes who agree (this reintroduces the possibility of blocking, all processes in A will block).



- Total failures require special treatment, if after the total failure every process is still uncertain, it is necessary to find out which process was the last on to fail. If the last one to fail is found and is still uncertain, then all can decide to abort.
- □ Why? Because of partitions. Everybody votes YES, then all processes in A fail. Processes in B will decide to commit once the coordinator times out waiting for ACKs. Then all processes in B fail. Processes in A recover. They run the termination protocol and they are all uncertain. Following the termination protocol will lead them to abort.

2PC in Practice

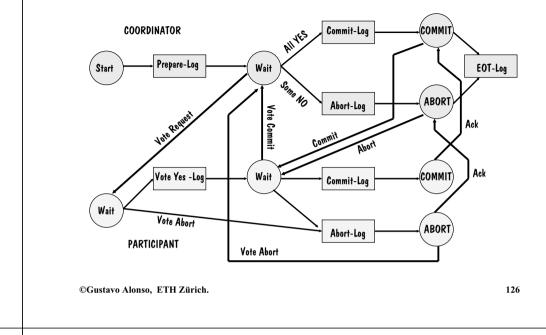
©Gustavo Alonso, ETH Zurich.



125

2PC

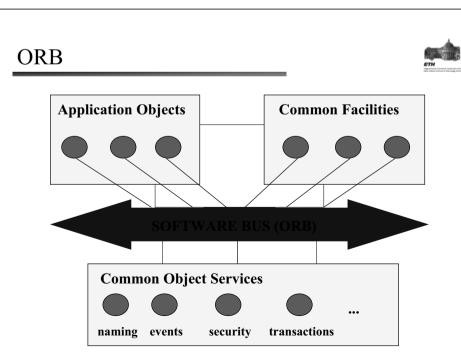
- □ 2PC is a protocol used in many applications from distributed systems to Internet environments
- 2PC is not only a database protocol, it is used in many systems that are not necessarily databases but, traditionally, it has been associated with transactional systems
- □ 2PC appears in a variety of forms: distributed transactions, transactional remote procedure calls, Object Transaction Services, Transaction Internet Protocol ...
- In any of these systems, it is important to remember the main characteristic of 2PC: if failures occur the protocol may block. In practice, in many systems, blocking does not happen but the outcome is not deterministic and requires manual intervention



Object Transaction Service



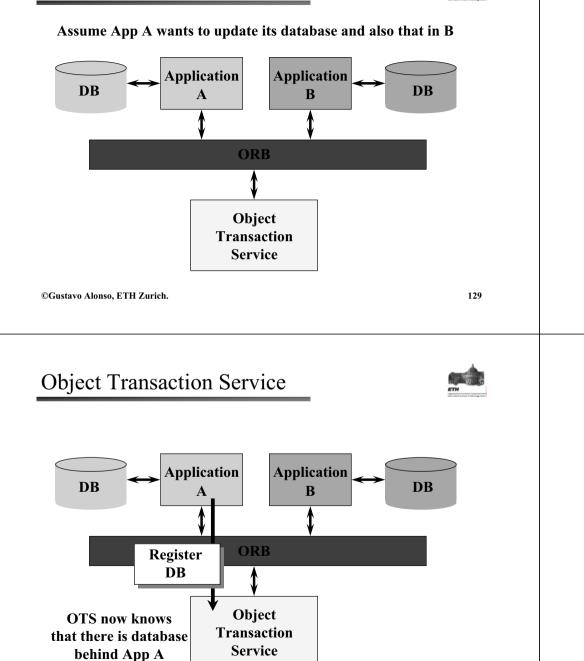
- □ The OTS provides transactional guarantees to the execution of invocations between different components of a distributed application built on top of the ORB
- □ The OTS is fairly similar to a TP-Monitor and provides much of the same functionality discussed before for RPC and TRPC, but in the context of the CORBA standard
- □ Regardless of whether it is a TP-monitor or an OTS, the functionality needed to support transactional interactions is the same:
 - **U** transactional protocols (like 2PC)
 - **U** knowing who is participating
 - **U** knowing the interface supported by each participant



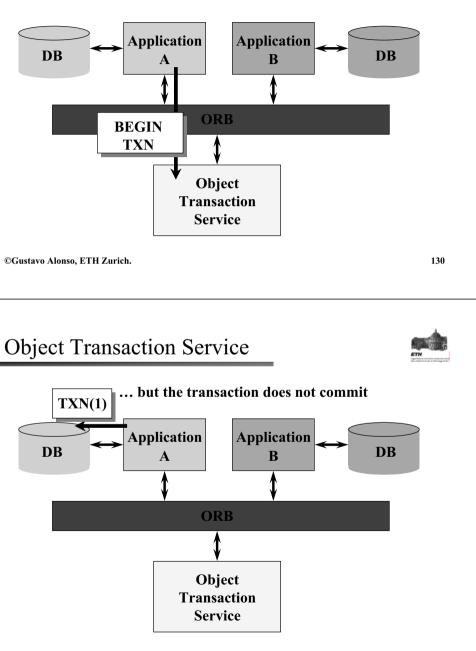
©Gustavo Alonso, ETH Zurich.

Object Transaction Service



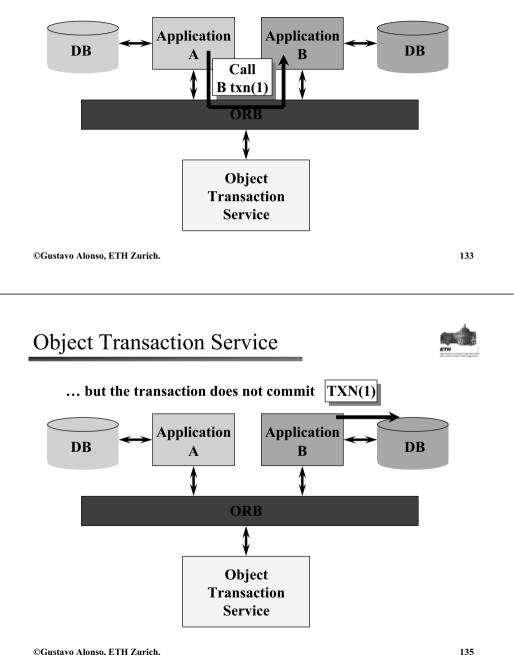


Object Transaction Service

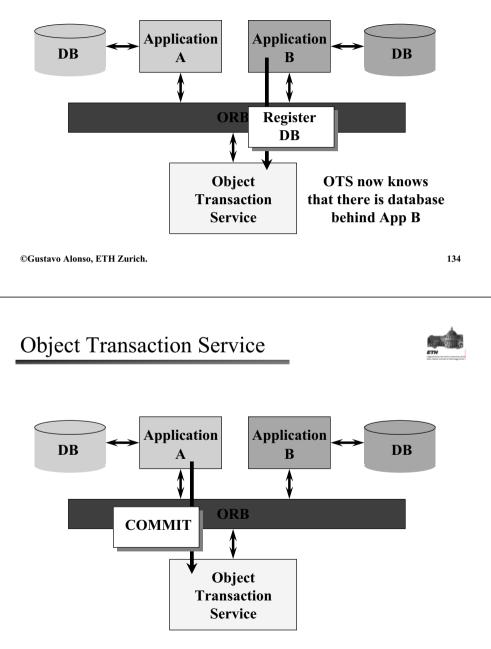


Object Transaction Service

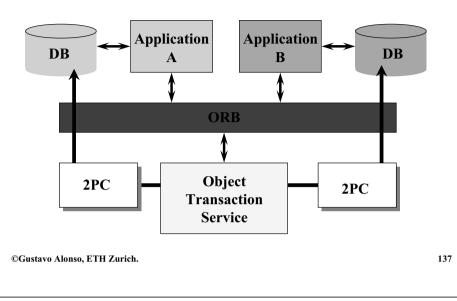




Object Transaction Service



Object Transaction Service



Registration

When a call is made to another server, somebody has to know that this call belongs to a given transaction. There are two ways of doing this:

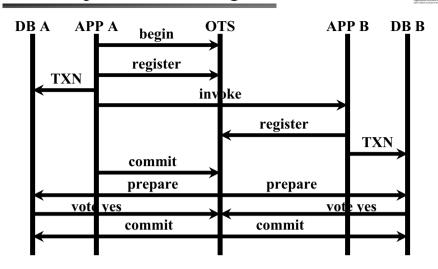
1 U

- □ Explicit (manual): the invocation itself contains the transaction identifier. Then, when the application registers the resource manager, it uses this transaction identifier to say to which transaction it is "subscribing"
- □ Implicit (automatic): the call is made through the OTS, which will forward the transaction identifier along with the invocation. This requires to link with the OTS library and to make all methods involved transactional

- Registration is necessary in order to tell the OTS who will participate in the 2PC protocol and what type of interface is supported. Registration can be manual or automatic
- Manual registration implies the the user provides an implementation of the resource. This implementation acts as an intermediary between the OTS and the actual resource manager (useful for legacy applications that need to be wrapped)
- □ Automatic registration is used when the resource manager understands transactions (i.e., it is a database), in which case it will support the XA interface for 2PC directly. A resource are registered only once, and implicit propagation is used to check which transactions go there

Transaction Processing Monitors (TPmonitors)

OTS Sequence of Messages

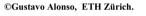


©Gustavo Alonso, ETH Zurich.



Outline

- □ Historical perspective:
 - **U** The problem: synchronization and atomic interaction
 - **U** The solution: transactional RPC and additional support
- □ TP Monitors
 - Example and Functionality
 - **O** Architectures
 - **O** Structure
 - **O** Components
- □ TP Monitor functionality in CORBA



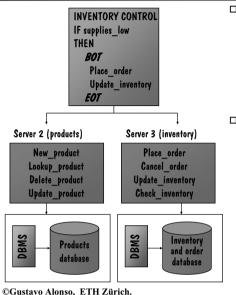
141

The nice thing about databases ...

- ... is that they take care of all aspects related to data management, from physical storage to concurrency control and recovery
- □ Using a database can reduce the amount of code necessary in a large application by about 40 %
- □ From a client/server perspective, the databases help in:
 - concurrency control: many servers can be connected in parallel to the same database and the database will still have correct data
 - recovery: if a server fails in the middle of an operation, the database makes sure this does not affect the data or other servers

- □ Unfortunately, these properties are provided only to operations performed within the database. In principle, they do not apply when:
 - An operation spawns several databases
 - the operations access data not in the database (e.g., in the server)
- □ To help with this problem, the Distributed Transaction processing Model was created by X/Open (a standard's body). The heart of this model is the XA interface for 2 Phase Commit, which can be used to ensure that an operation spawning several databases enjoy the same atomicity properties as if it were executed in one database.

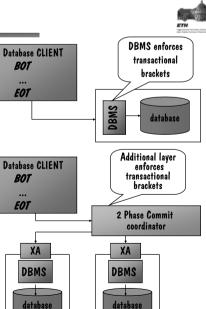
Client, server, and databases



- Processing, storing, accessing and retrieving data has always been one of the key aspects of enterprise computing. Most of this data resides in relational database management systems, which have well defined interfaces and provided very clear guarantees to the operations performed over the data.
- □ However:
 - not all the data can reside in the same database
 - the application is built on top of the database. The guarantees provided by the database need to be understood by the application running on top

One at a time interaction

- Databases follow a single thread execution model where a client can only have one outstanding call to one and only one server at any time. The basic idea is one call per process (thread).
- Databases provide no mechanism to bundle together several requests into a single work unit
- □ The XA interface solves this problem for databases by providing an interface that supports a 2 Phase Commit protocol. However, without any further support, the client becomes the one responsible for running the protocol which is highly impractical
- □ An intermediate layer is needed to run the 2PC protocol

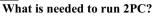


2 Phase Commit

BASIC 2PC

- □ Coordinator send PREPARE to all participants.
- □ Upon receiving a PREPARE message, a participant sends a message with YES or NO (if the vote is NO, the participant aborts the transaction and stops).
- □ Coordinator collects all votes:
 - All YES = Commit and send COMMIT to all others.
 - Some NO = Abort and send ABORT to all which voted YES.
- A participant receiving COMMIT or ABORT messages from the coordinator decides accordingly and stops.

©Gustavo Alonso, ETH Zürich.

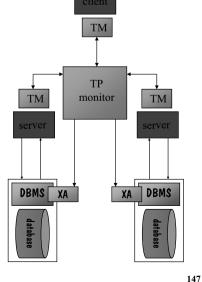


- Control of Participants: A transaction may involve many resource managers, somebody has to keep track of which ones have participated in the execution
- Preserving Transactional Context: During a transaction, a participant may be invoked several times on behalf of the same transaction. The resource manager must keep track of calls and be able to identify which ones belong to the same transaction by using a transaction identifier in all invocations
- □ <u>Transactional Protocols</u>: somebody acting as the coordinator in the 2PC protocol
- □ Make sure the participants understand the protocol (this is what the XA interface is for)

145

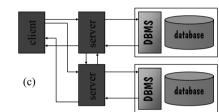
Transactional RPC

- □ The limitations of RPC can be resolved by making RPC calls transactional. In practice, this means that they are controlled by a 2PC protocol
- □ As before, an intermediate entity is needed to run 2PC (the client and server could do this themselves but it is neither practical nor generic enough)
- □ This intermediate entity is usually called a transaction manager (TM) and acts as intermediary in all interactions between clients, servers, and resource managers
- □ When all the services needed to support RPC, transactional RPC, and additional features are added to the intermediate layer, the result is a TP-Monitor





- RPC has the same limitations as a database: it was designed for one at a time interactions between two end points. In practice, this is not enough:
 - a) the call is executed but the response does not arrive or the client fails. When the client recovers, it has no way of knowing what happened
 - b) c) it is not possible to join two calls into a single unit (neither the client nor the server can do this)



(a)

(b)

DBMS

DBMS

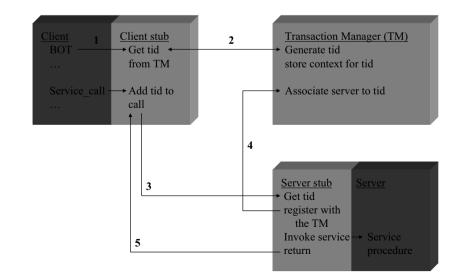
database

database

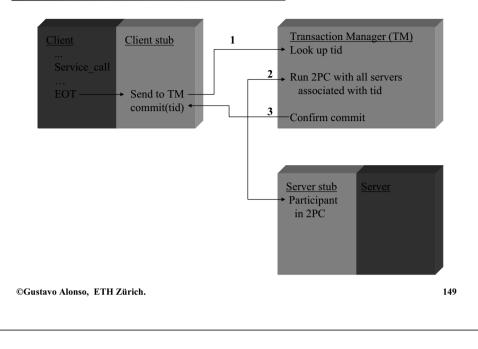
database

©Gustavo Alonso, ETH Zürich.

Basic TRPC (making calls)

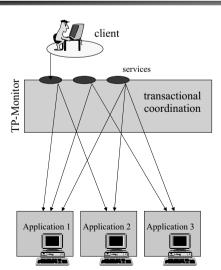


Basic TRPC (committing calls)



TP-Monitors = transactional RPC



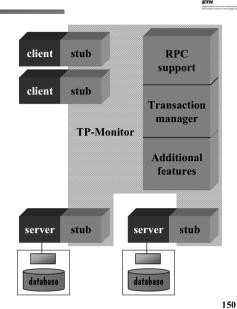


A TP-Monitor allows building a common interface to several applications while maintaining or adding transactional properties. Examples: CICS, Tuxedo, Encina.

- A TP-Monitor extends the transactional capabilities of a database beyond the database domain. It provides the mechanisms and tools necessary to build applications in which transactional guarantees are provided.
- TP-Monitors are, perhaps, the best, oldest, and most complex example of middleware. Some even try to act as distributed operating systems providing file systems, communications, security controls, etc.
- TP-Monitors have traditionally been associated to the mainframe world. Their functionality, however, has long since migrated to other environments and has been incorporated into most middleware tools.

One step beyond ...

- □ The previous example assumes the server is transactional and can run 2PC. This could be, for instance, a stored procedure interface within a database. However, this is not the usual model
- □ Typically, the server invokes a resource manager (e.g., a database) that is the one actually running the transaction
- This makes the interaction more complicated as it adds more participants but the basic concept is the same:
 - the server registers the resource manager(s) it uses
 - the TM runs 2PC with those resources managers instead of with the server (see OTS at the end)



©Gustavo Alonso, ETH Zürich.

TP-Monitor functionality

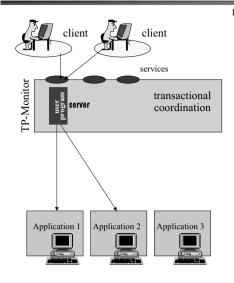
- TP-Monitors appeared because operating systems are not suited for transactional processing. TP-Monitors are built as operating systems on top of operating systems.
- □ As a result, TP-Monitor functionality is not well defined and very much system dependent.
- □ A TP-Monitor tries to cover the deficiencies of existing "all purpose" systems. What it does is determined by the systems it tries to "improve".
- A TP-Monitor is basically an integration tool. It allows system designers to tie together heterogeneous system components using a number of utilities that can be mixed and matched depending on the particular characteristics of each case.
- Using the tools provided by the TP-Monitor, the integration effort becomes more straightforward as most of the needed functionality is directly supported by the TP-Monitor.



- □ A TP-Monitor addresses the problems of sharing data from heterogeneous, distributed sources, providing clean interfaces and ensuring ACID properties.
- □ A TP-Monitor extrapolates the functions of a transaction manager (locking, scheduling, logging, recovery) and controls the distributed execution. As such, TP-Monitor functionality is at the core of the integration efforts of many software producers (databases, workflow systems, CORBA providers, ...).
- □ A TP-Monitor also controls and manages distributed computations. It performs load balancing, monitoring of components, starting and finishing components as needed, routing of requests, recovery of components, logging of all operations, assignment of priorities, scheduling, etc. In many cases it has its own transactional file system, becoming almost indistinguishable from a distributed operating system.

Transactional properties





©Gustavo Alonso, ETH Zürich.

- The TP-monitor tries to encapsulate the services provided within transactional brackets. This implies RPC augmented with:
 - <u>atomicity</u>: a service that produces modifications in several components should be executed entirely and correctly in each component or should not be executed at all (in any of the components).
 - \mathbf{U} <u>isolation</u>: if several clients request the same service at the same time and access the same data, the overall result will be as if they were alone in the system.
 - <u>consistency</u>: a service is correct when executed in its entirety (it does not introduce false or incorrect data into the component databases)
 - <u>durability</u>: the system keeps track of what has been done and is capable of redoing and undoing changes in case of failures.

153

TRAN-C (Encina)

include <tc/tc.h>
inModule("helloWorld");

void Main () {

int i; inFunction("main"); initTC();

/* initializes transaction manager */

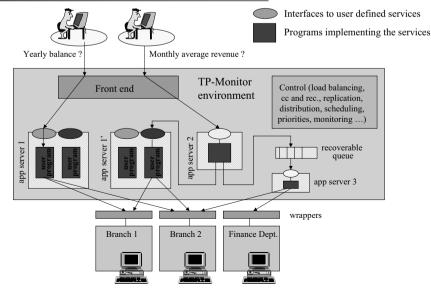
transaction { /* starts a transaction */
 printf("Hello World - transaction %d\n", getTid());
 if (I % 2) abort ("Odd transactions are aborted");
 }
onCommit
 printf("Transaction Comitted");
onAbort
 printf("Abort in module: %s\n \t %s\n", abortModuleNAme(), abortReason());

©Gustavo Alonso, ETH Zürich.



154

TP-Monitor, generic architecture



Tasks of a TP Monitor

Core services

- Transactional RPC: Implements RPC and enforces transactional semantics, scheduling operations accordingly
- □ Transaction manager: runs 2PC and takes care of recovery operations
- □ Log manager: records all changes done by transactions so that a consistent version of the system can be reconstructed in case of failures
- □ Lock manager: a generic mechanism to regulate access to shared data outside the resource managers



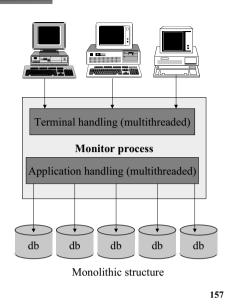
Additional services

- Server monitoring and administration: starting, stopping and monitoring servers; load balancing
- □ Authentication and authorization: checking that a user can invoke a given service from a given terminal, at a given time, on a given object and with a given set of parameters (the OS does not do this)
- □ Data storage: in the form of a transactional file system
- Transactional queues: for asynchronous interaction between components
- □ Booting, system recovery, and other administrative chores

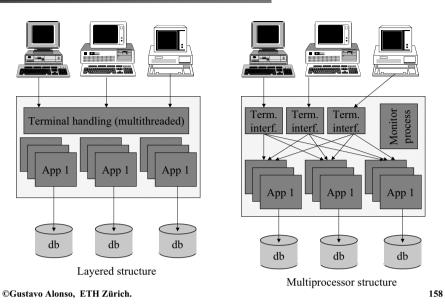
Structure of TP-Monitors (I)

- □ TP-Monitors try in many aspects to replace the operating system so as to provide more efficient transactional properties. Depending what type of operating system they try to replace, they have a different structure:
 - Monolithic: all the functionality of the TP-Monitor is implemented within one single process. The design is simpler (the process can control everything) but restrictive (bottleneck, single point of failure, must support all possible protocols in one single place).
 - **O** Layered: the functionality is divided in two layers. One for terminal handling and several processes for interaction with the resource managers. The design is still simple but provides better performance and resilience.
 - Multiprocessor: the functionality is divided among many independent, distributed processes.

©Gustavo Alonso, ETH Zürich.



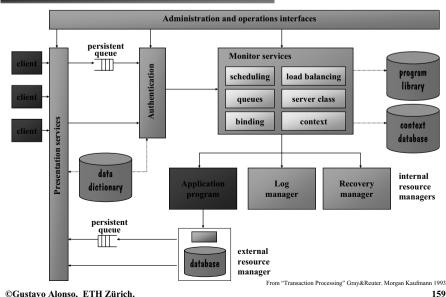
Structure of TP-Monitors (II)



TP-Monitor components (generic)



159



Example: BEA Tuxedo bulletin dll board client client server named process routine handler name server service process service call forward call locate server server location queue forward call Ш invoke read transaction queue response

response

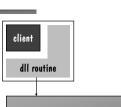
©Gustavo Alonso, ETH Zürich.

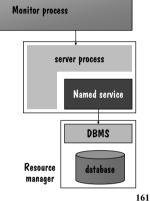
resource

manager

Example: BEA Tuxedo

- □ The client uses DLL (Dynamic Link Libraries) routines to interact with the TP-Monitor
- □ The Monitor Process or Tuxedo server implements all system services (name services, transaction management, load balancing, etc) and acts as the control point for all interactions
- Application services are known as named services. These named services interact with the system through a local server process
- □ Interaction across components is through message queues rather than direct calls (although clients and servers may interact synchronously)





©Gustavo Alonso, ETH Zürich.

External interfaces

With clients

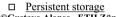
- □ The main interface is through the presentation services. In old systems, presentation services included terminal handling and format control for presentation on a screen. Today, the presentation services are mostly interfaces to other systems that take care of data presentation (mainly web servers)
- □ The most important part of the presentation services still in use today is the RPC (TRPC) stubs and libraries used on the client side for invoking services implemented within the TP-Monitor

With administrators

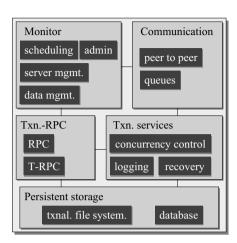
- □ The TP-Monitor needs to be maintained and administered like any other system. Today there are a wide variety of tools for doing so. They include:
 - **O** node monitoring
 - **O** service monitoring
 - **U** load monitoring
 - **U** configuration tools
 - **U** programming support
 - 0...
- □ Another important part of the interfaces to the system are the development environments which tend to be similar in nature to that of RPC systems

TP-Monitor components (Encina)

- The current trend is towards a "family of products" instead of a single system.
 Each element can be used by itself (reduced footprint) and, in some cases, can be used completely independent of the TP-Monitor.
- Monitor: execution environment providing integrity, availability, security, fast response time and high throughput. It includes tools for administration and installation of components and the development environment.
- □ <u>Communication services</u>: protocols and mechanisms for persistent messages and peer to peer communication.
- □ <u>Transactional RPC</u>: basic interaction mechanism
- Transactional services: supporting concurrency control, recovery, logging and transactional programming.
 Behavior of the system can be tailored (advances transaction models, selective logging, ad-hoc recovery ...)



©Gustavo Alonso, ETH Zürich.



162

Monitor services

- Monitor services are those facilities that provide the basic functionality of the TP-Monitor. They can be implemented as part of the TP-Monitor process or as external resource managers
- □ <u>Server class</u>: each application program implementing services has a server class in the monitor. The server class starts and stops the application, creates message queues, monitors the load, etc. In general, it manages one application program
- Binding: acts as the name and directory services and offers similar functionality as the binder in RPC. It might be coupled with the load balancing service for better distribution



- □ Load balancing: tries to optimize the resources of the system by providing an accurate picture of the ongoing and scheduled work
- Context management: a key service in TRPC that is also used in keeping context across transaction boundaries or to store and forward data between different resource managers and servers
- □ Communication services (queue management and networking) are usually implemented as external resource managers. They take care of transactional queuing and any other aspect of message passing

Resource managers

Internal Resource Managers

- □ These are modules that implement a particular service in the TP-Monitor. There are two kinds:
- □ Application programs: programs that implement a collection of services that can be invoked by the clients of the TP-Monitor. They define the application built upon the TP-Monitor
- □ Internal services: like logging, locking, recovery, or queuing. Implementing these services as resource managers gives more modularity to the system and even allows to use other systems for this purpose (like queue management systems)

External Resource Managers

- These are the systems the TP-Monitor has to integrate
- □ The typical resource manager is a database management system with an SQL/XA interface. It can also be a legacy application, in which case wrappers are needed to bridge the interface gap. A typical example are screen scraping modules that interact with mainframe based applications by posing as dumb terminals
- □ The number and type of external resource managers keeps growing and a resource manager can be another TP monitor.
- □ The WWW is slowly also becoming a resource manager

©Gustavo Alonso, ETH Zürich.

©Gustavo Alonso, ETH Zürich.

165

167

TP-Monitors vs. OS

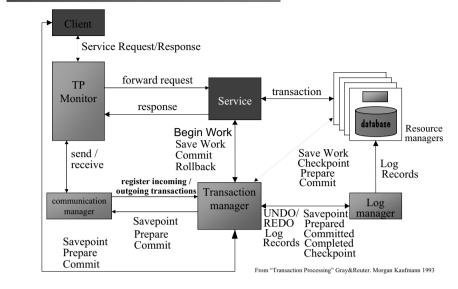
	processing	data	communication	
TP Services	Admin interface Configuration tools Load balancing Programming tools	Databases Disaster recovery Resource managers Flow of control	Name server Server invocation Protected user interface	TP Monitor
TP internal system services	Txn identifiers Server class Scheduling Authentication	Transaction manager Logs and context Durable queues Transactional files	Transactional RPC Transactional Sessions RPC	
05	Process — Threads Address space Scheduling Local naming protection	Repository File System Blocks, paging File security	IPC Simple sessions Naming Authentication	
Hardware	CPU	Memory	Wires, switches	

From "Transaction Processing" Gray&Reuter. Morgan Kaufmann 1993

©Gustavo Alonso, ETH Zürich.

Transaction processing components





©Gustavo Alonso, ETH Zürich.

166

Advantages of TP-Monitors



- □ TP-Monitors are a development and run-time platform for distributed applications
- □ The separation between the monitor and the transaction manager was a practical consideration but turned out to be a significant advantage as many of the features provided by the monitor are as valuable as transactions
- □ The move towards more modular architectures prepared TP-Monitors for changes that had not been foreseen but turned be quite advantageous:
 - the web as the main interface to applications: the presentation services included an interface so that requests could be channeled through a web server
 - queuing as a form of middleware in itself (Message Oriented Middleware, MOM): once the queuing service was an internal resource manager, it was not too difficult to adapt the interface so that the TP-Monitor could talk with other queuing systems
 - Distributed object systems (e.g., CORBA) required only a small syntactic layer in the development tools and the presentation services so that services will appear as objects and TRPC would be come a method invocation to those objects.

TP-Heavy vs. TP-Light = 2 tier vs. 3 tier

- □ A TP-heavy monitor provides:
 - a full development environment (programming tools, services, libraries, etc.),
 - **U** additional services (persistent queues, communication tools, transactional services, priority scheduling, buffering),
 - **U** support for authentication (of users and access rights to different services),
 - its own solutions for communication, replication, load balancing, storage management ... (most of the functionality of an operating system).
- □ Its main purpose is to provide an execution environment for resource managers (applications), and do all this with guaranteed reasonable performance (e.g., > 1000 txns. per second).
- □ This is the traditional monitor: CICS, Encina, Tuxedo.

©Gustavo Alonso, ETH Zürich.

- □ A TP-Light is an extension to a database:
 - it is implemented as threads, instead of processes,
 - it is based on stored procedures ("methods" stored in the database that perform an specific set of operations) and triggers,
 - it does not provide a development environment.
- Light Monitors are appearing as databases become more sophisticated and provide more services, such as integrating part of the functionality of a TP-Monitor within the database.
- □ Instead of writing a complex query, the query is implemented as a stored procedure. A client, instead of running the query, invokes the stored procedure.
- □ Stored procedure languages: Sybase's Transact-SQL, Oracle's PL/SQL.

169

TP-light: databases and the 2 tier approach

database management system

Database

developing

environment

external

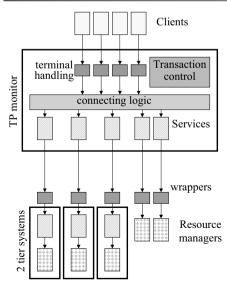
application



- □ Databases are traditionally used to manage data.
- □ However, simply managing data is not an end in itself. One manages data because it has some concrete application logic in mind. This is often forgotten when considering databases (specially benchmarking) and has allowed SAP to take over a significant market share before any other vendors reacted.
- □ But if the application logic is what matters, why not move the application logic into the database? These is what many vendors are advocating. By doing this, they propose a 2 tier model with the database providing the tools necessary to implement complex application logic.
- These tools include triggers, replication, stored procedures, queuing systems, standard access interfaces (ODBC, JDBC)... which are already in place in many databases.

170

TP-Heavy: 3-tier middleware



- □ TP-heavy are middleware platforms for developing 3-tier architectures. They provide all the functionality necessary for such an architecture to work.
- □ A system designer only need to program the services (which will run within the scope of the TP-Monitor; the services are linked to a number of TP libraries providing the needed functionality), the wrappers (if they are not already provided), and the clients. The TP-Monitors takes these components and embeds them within the overall system as interconnected components.
- □ The TP-Monitor provides the infrastructure for the components to work and the tools necessary to build services, wrappers and clients. In some cases, it provides even its own programming language (e.g., Transational-C of Encina).

Object Transaction Service

client

user defined

application logic

database

resource manager

©Gustavo Alonso, ETH Zürich.

- An OTS provides transactional guarantees to the execution of invocations between different components of a distributed application built on top of an ORB. It is part of the CORBA standard It is identical to a basic TP-Monitor
- □ There are two ways to trace calls:
 - Explicit (manual): the invocation itself contains the transaction identifier. Then, when the application registers the resource manager, it uses this transaction identifier to say to which transaction it is "subscribing"
 - Implicit (automatic): the call is made through the OTS, which will forward the transaction identifier along with the invocation. This requires to link with the OTS library and to make all methods involved transactional



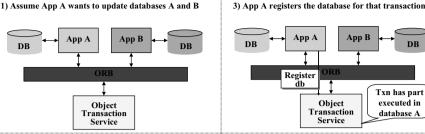
- ... and two ways to register resources (necessary in order to tell the OTS who will participate in the 2PC protocol and what type of interface is supported)
- Manual registration implies the the user provides an implementation of the resource. This implementation acts as an intermediary between the OTS and the actual resource manager (useful for legacy applications that need to be wrapped)
- □ Automatic registration is used when the resource manager understands transactions (i.e., it is a database), in which case it will support the XA interface for 2PC directly. A resource are registered only once, and implicit propagation is used to check which transactions go there

Running a distributed transaction (1)



DB

App 1



ďb Txn has part Object executed in Transaction database A Service 4) App A runs the txn but does not 2) App A obtains a txn identifier for the operation commit at the end txn App A App B DB DR Object Transaction Service 173

Register

DB

The future of TP-Monitors

Begin

txn

©Gustavo Alonso, ETH Zurich.

Object

Transaction

Service



- □ TP-Monitors are the best example of middleware and the most successful implementation both in terms of performance and functionality.
- □ Together with object brokers, TP-Monitors form the foundation of today's distributed data management products. Enterprise Application Integration is still largely based on TP-Monitor technology.
- □ TP-Monitors are the main reference for implementing middleware:
 - **U** in terms of performance. TP-Monitors are orders of magnitude ahead of other middleware systems
 - **U** in terms of functionality. TP-Monitors offer a quite complete, well integrated platform that can be extended to provide the functionality needed in other middleware systems
- □ Unlike other forms of middleware, TP-Monitors have proven to be quite resilient in time: some product lines are almost 30 years old already. Although the technology changes, the answer to fundamental design problems is well understood in TP-Monitors. These expertise will still have a significant impact on any emerging form of middleware.

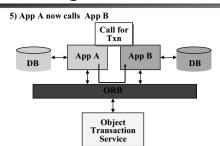




txn

DB

App B



6) App B registers the database for that transaction



Object

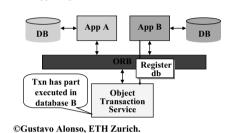
Transaction

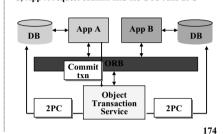
7) App B runs the txn but does not

App A

commit at the end

DB





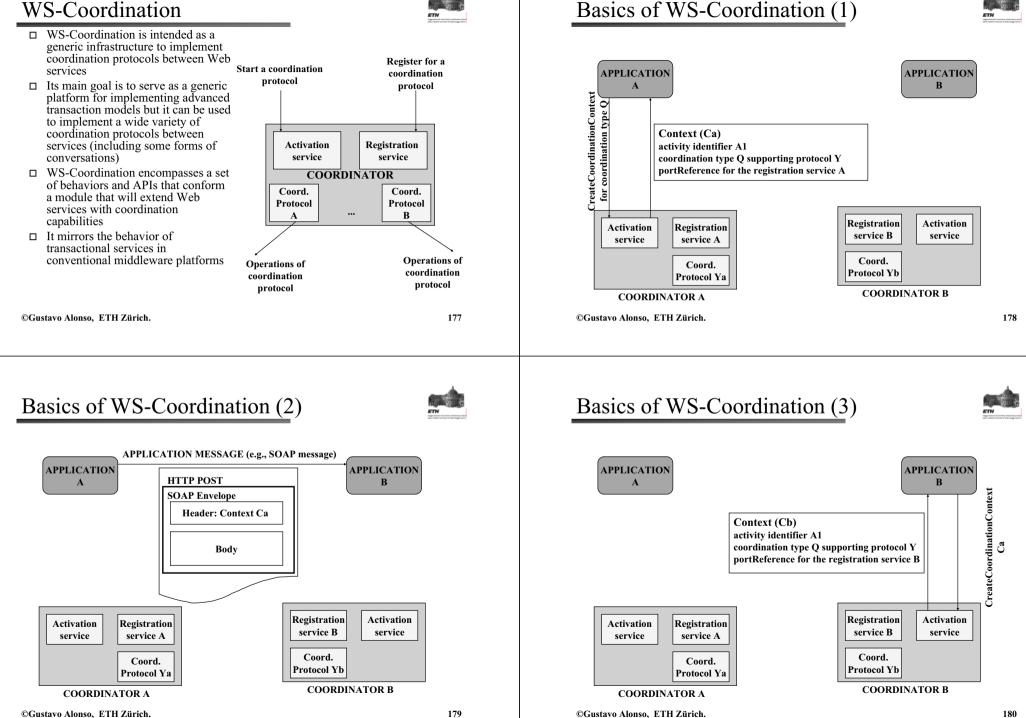


WS-Coordination

©Gustavo Alonso, ETH Zürich.

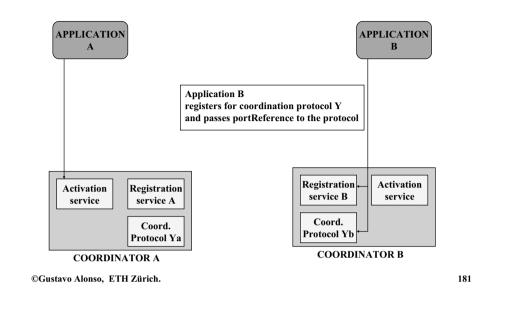
WS-Coordination





Basics of WS-Coordination (4)



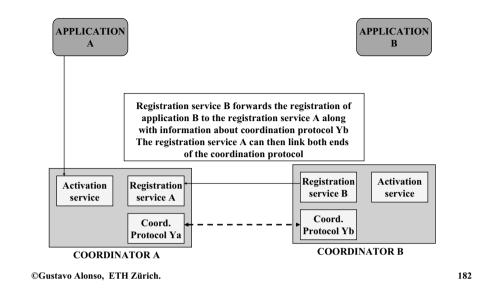


Messages and interfaces



- □ The coordinator defined by WS-Coordination is described using WSDL and offers a number of services to the application.
- □ The application accesses these services by sending, e.g., SOAP messages to the coordinator which then responds with new SOAP messages. Interactions with the protocol would then also be in terms of SOAP messages (but other protocols are possible, one needs only o provide alternative bindings for the coordinator services)
- □ The example shown considers the case where application B decides to use its own coordinator. Application B could also decide to use the same coordinator as application A but in the cases where A and B are independent services provided by different organizations a coordinator per application makes more sense
- □ WS-Coordination is an attempt at standardizing:
 - **U** the use of SOAP headers for coordination protocols
 - **U** the basic operations for most coordination protocols
 - **U** the functionality a Web service middleware platform must support for allowing coordination protocols to be implemented

Basics of WS-Coordination (5)



WS-Coordinator in XML



<wsdl:portType name="ActivationCoordinatorPortType">

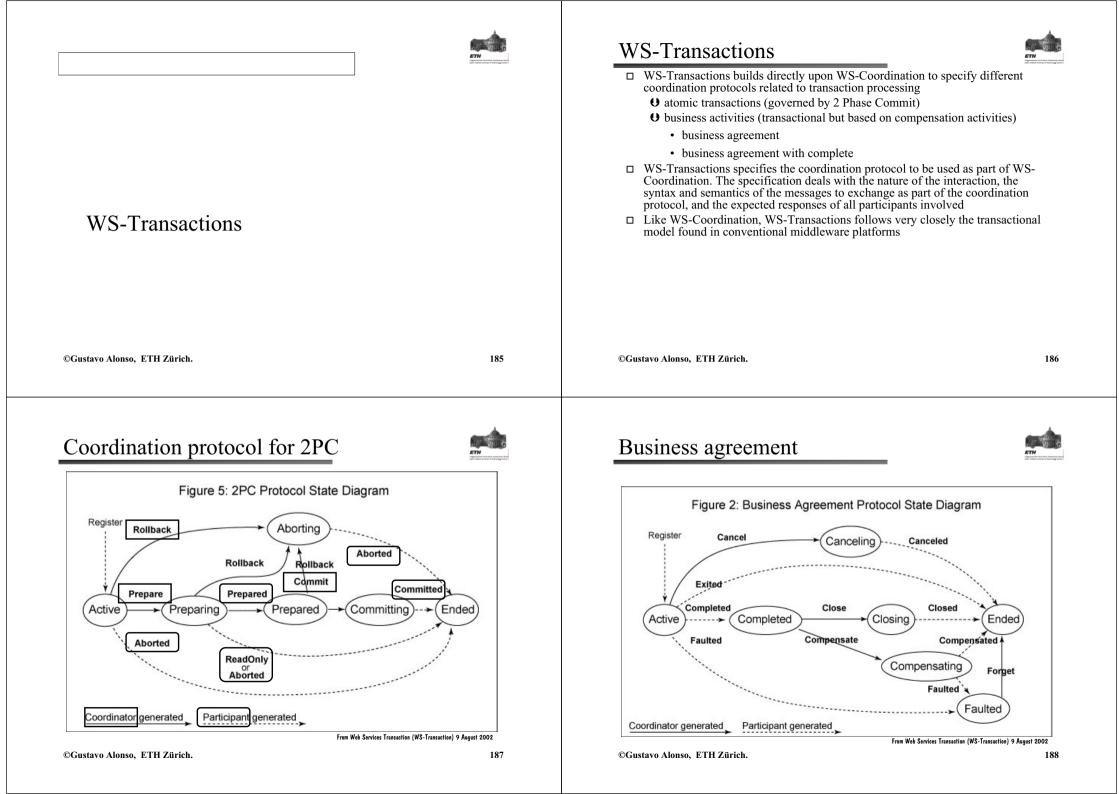
- <wsdl:operation name="CreateCoordinationContext">
- <wsdl:input message="wscoor:CreateCoordinationContext"/>
- </wsdl:operation>
- </wsdl:portType>

RESPONSE ACTIVATION SERVICE

<wsdl:portType name="ActivationRequesterPortType">

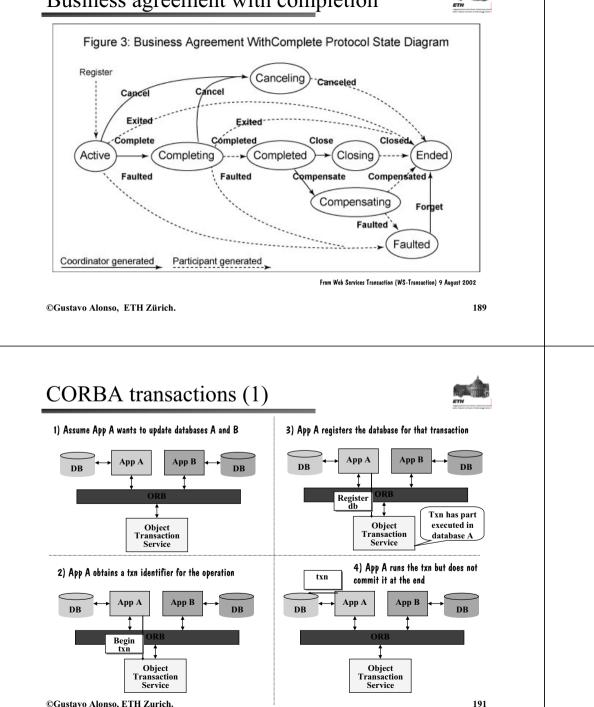
- <wsdl:operation name="CreateCoordinationContextResponse">
- <wsdl:input message="wscoor:CreateCoordinationContextResponse"/>
- </wsdl:operation>
- <wsdl:operation name="Error">
- <wsdl:input message="wscoor:Error"/>
- </wsdl:operation>
- </wsdl:portType>

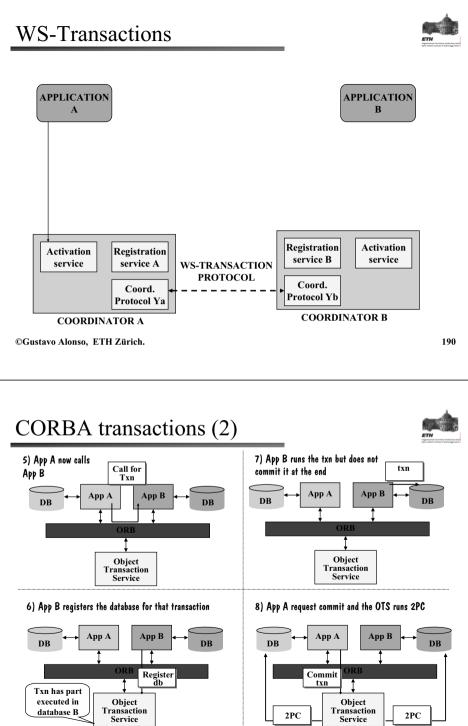
From Web Services Coordination (WS-Coordination) 9 August 2002



Business agreement with completion







©Gustavo Alonso, ETH Zurich.